The North Dakota Autism Spectrum Disorder (ASD) Database

Kodi Pinks, MPH
Autism Database Administrator
Division of Children's Special Health Services
North Dakota Department of Health

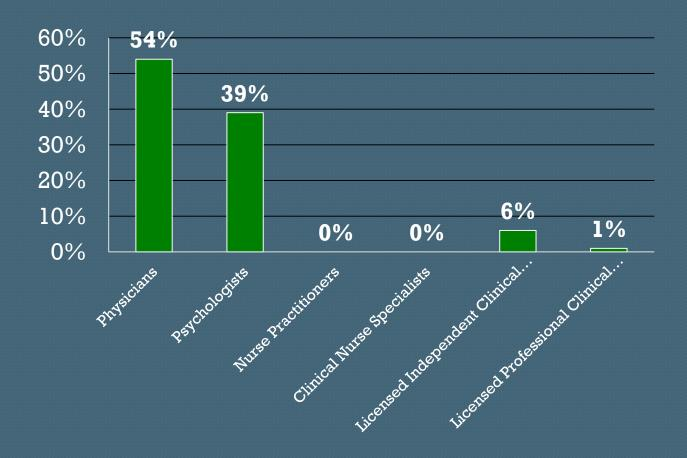


Important to Note

- How many individuals have been reported into the database to date?
 - □ 340
 - For this presentation, the data is based off of 300 reports
- Things to consider with this data
 - ☐ Small sample size
 - Reliability
 - Anonymity and privacy
 - ☐ Missing data
 - Creates challenges in analysis and reporting



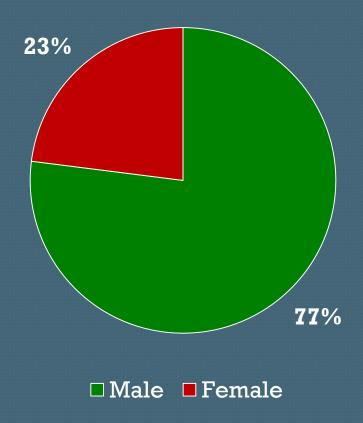
Types of Providers Reporting



Data as of March 24, 2017 based on N=300 (Unknown=28)



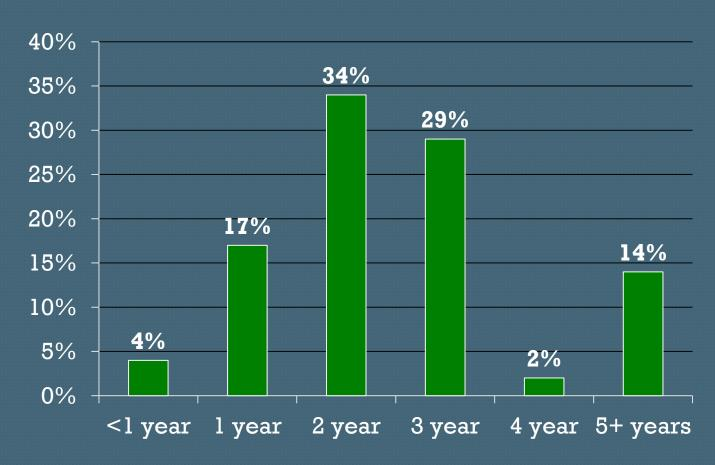
Gender



Data as of March 24, 2017 based on N= 300 (Unknown=8)



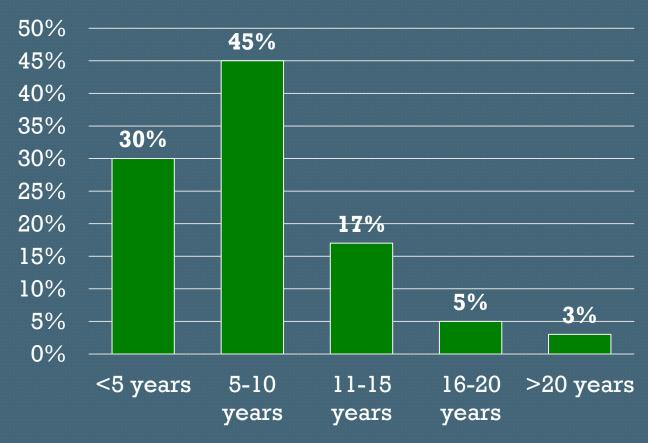
Age at When Symptoms First Noted



Data as of March 24, 2017 based on N= 300 (Unknown=88)



Age of Diagnosis



Data as of March 24, 2017 based on N=300 (Unknown=36)



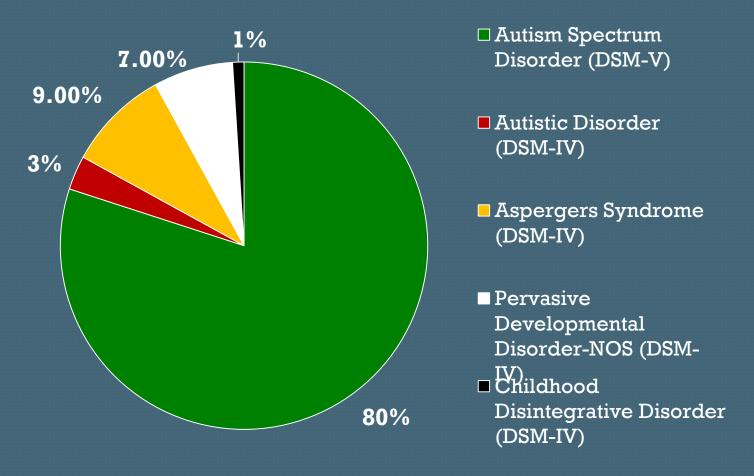
Age of Diagnosis by Gender

	Age Symptoms First Noted	Age at Diagnosis
Male		
Mean	2.6 years	7.6 years
Median	2 years	6 years
Female		
Mean	2.6 years	9.2 years
Median	3 years	9 years
Total		
Mean	2.6 years	8.0 years
Median	2 years	7 years

Data as of March 24, 2017 based on N=300 (Males=137, Females=41, Unknown=8)



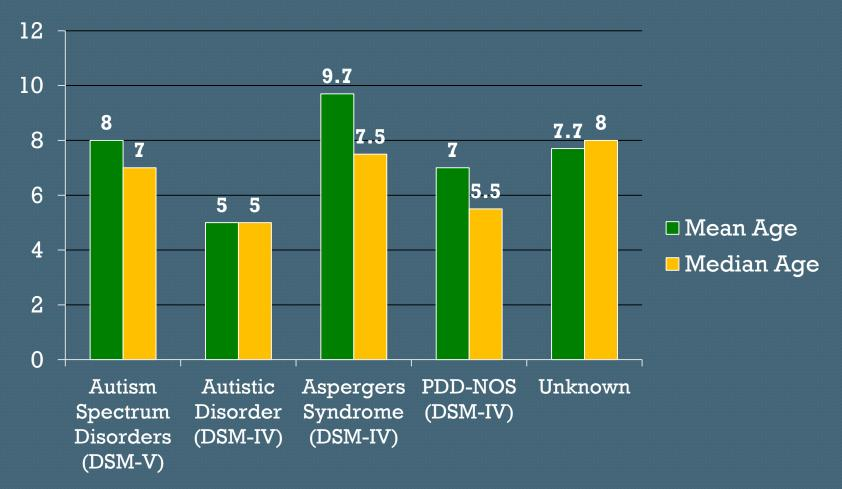
Diagnosis Type



Data as of March 24, 2017 based on N=300 (Unknown=9)



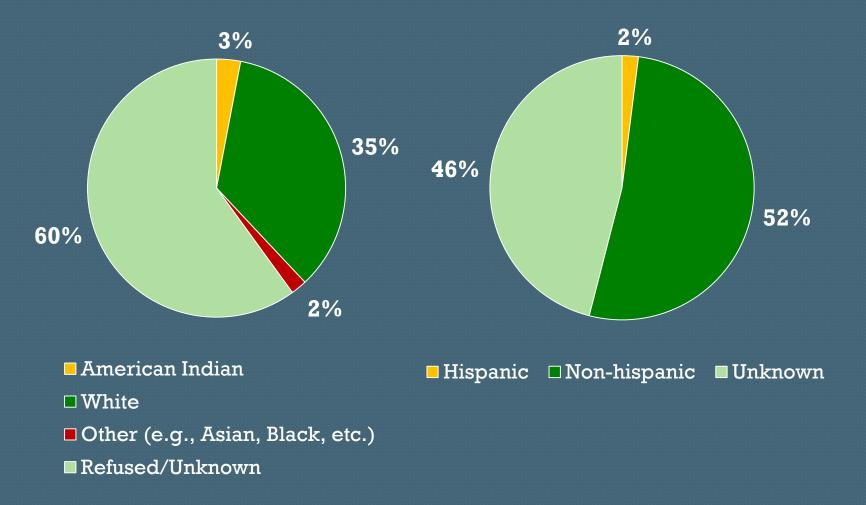
Age of Diagnosis by Type



Data as of March 24, 2017 based on N= 300 (Unknown=9)



Race and Ethnicity



Data as of March 24, 2017 based on N=300



Age of Diagnosis by Race

	Age Symptoms First Noted	Age at Diagnosis
American Indian (5%)		
Mean	2.4 years	5.56 years
Median	2 years	5 years
White (42%)		
Mean	2.6 years	7.95 years
Median	2 years	6.5 years
Other (3%)		
Mean	1.5 years	5 years
Median	1.5 years	4 years

Data as of March 24, 2017 based on N=300 (Unknown=X)

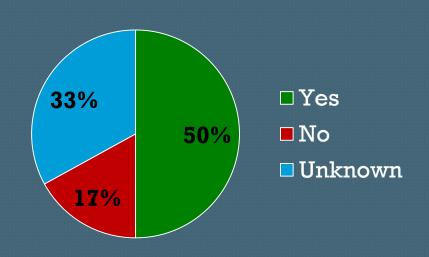


Diagnostic Process for Autism Spectrum Disorder

Complete Physical Evaluation Done

27% 49% No Unknown

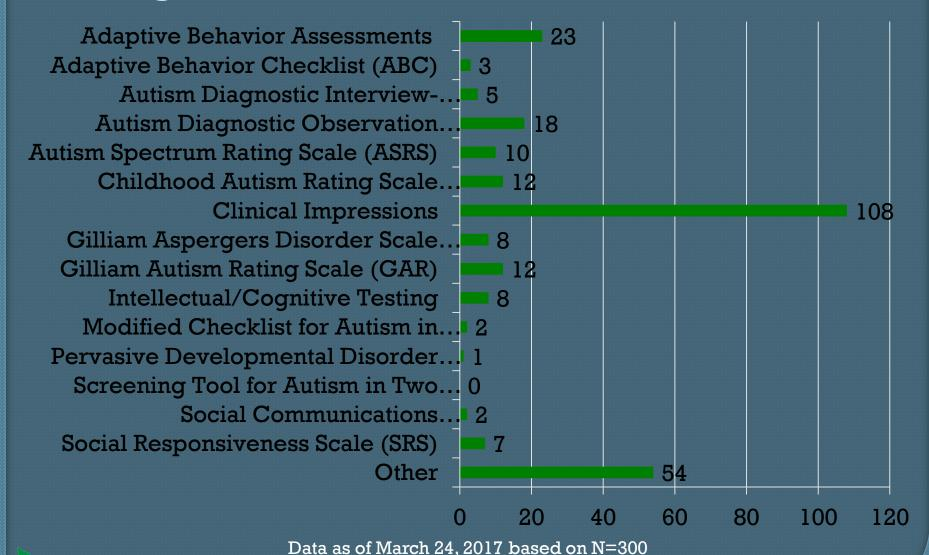
Hearing Test Done



Data as of March 24, 2017 based on N=300

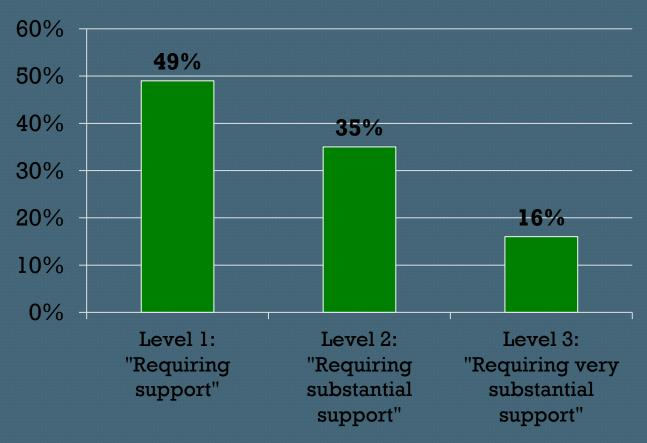


Diagnostic Tools/References Used





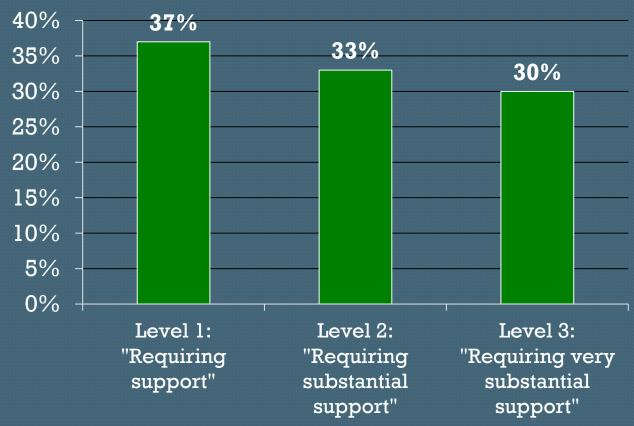
Restricted, Repetitive Behavior Severity Levels



Data as of March 24, 2017 based on N=300 (Unknown=44)



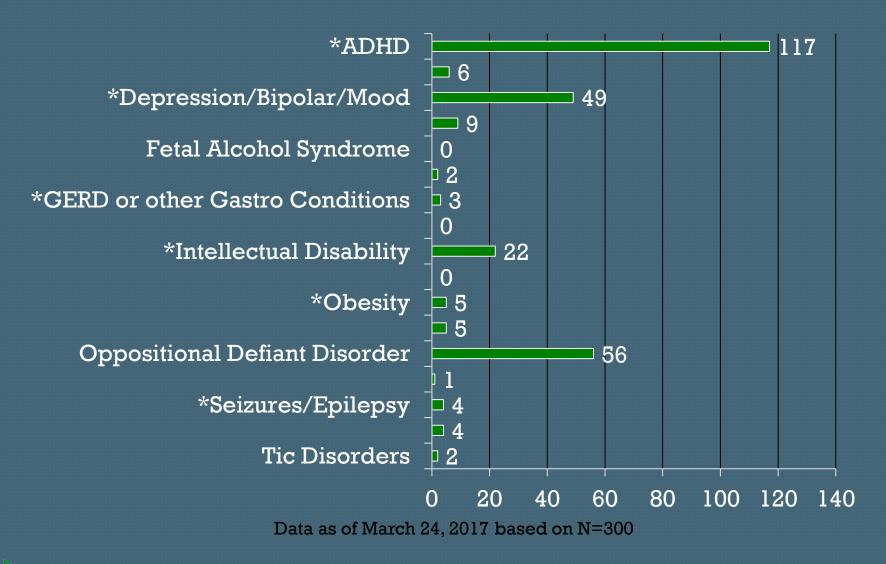
Social Communication Severity Levels



Data as of March 24, 2017 based on N=300 (Unknown=41)

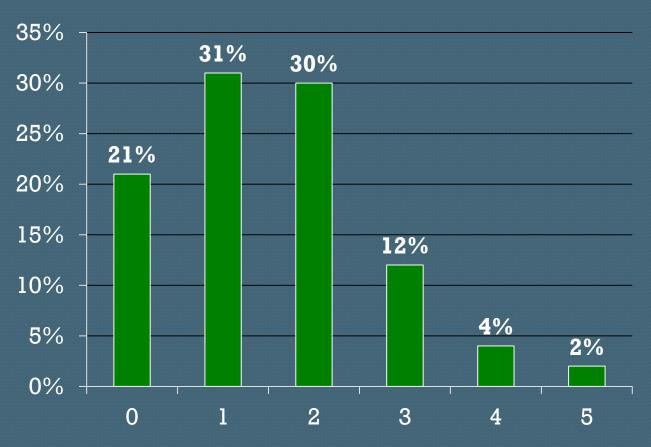


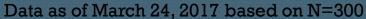
Co-morbidities Associated with ASD





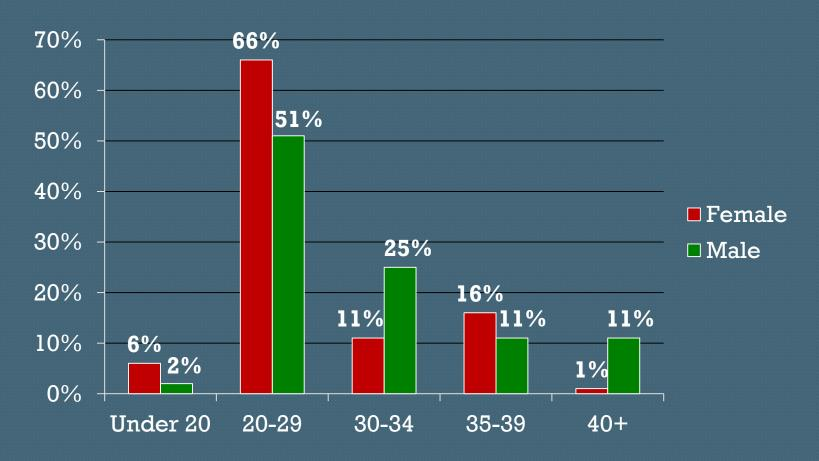
Number of Co-morbidities







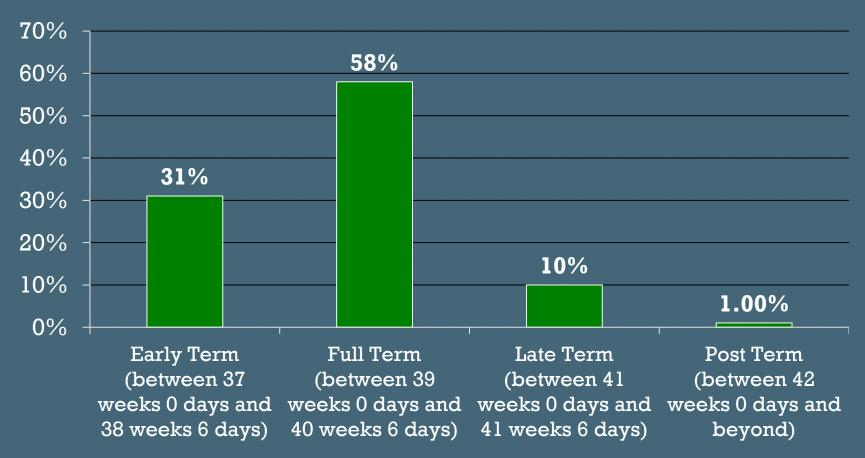
Parental Age at Time of Delivery



Data as of March 24, 2017 based on N=300 (Males=94, Females=106, Unknown=49)



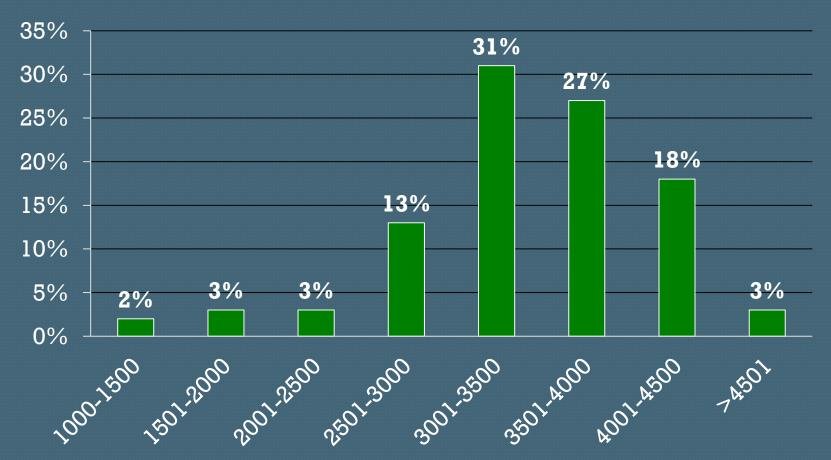
Weeks of Pregnancy



Data as of March 24, 2017 based on N=300 (Unknown=175)



Birth Weight

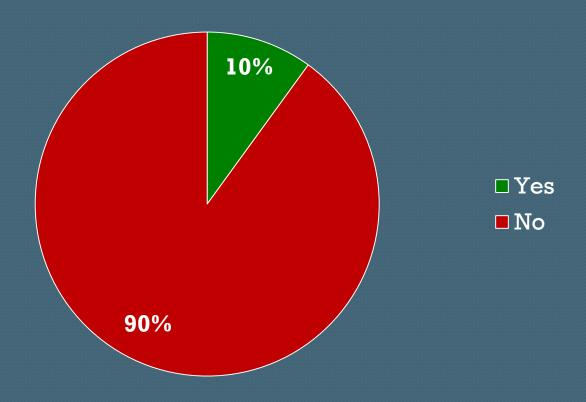


Weight by Grams

Data as of March 24, 2017 based on N=300 (Unknown=26)



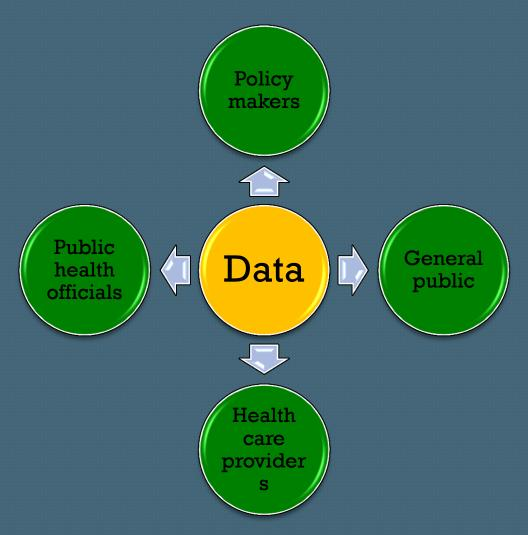
Siblings Diagnosed with Autism



Data as of March 24, 2017 based on N=300 (Unknown=90)



How Can This Information Be Used?





Next steps for the Autism Spectrum Disorder Database

- Conduct outreach activities and education
 - ☐ Educational materials (E.g., brochures)
 - Training for mandatory reporters
- Promote public awareness
- · Continue to collect data for analysis and reporting





Additional Resources





600 East Boulevard Ave., Dept. 301 Bismarck, ND 58505-0200 701.328.2436 or 800.755.2714 Fax: 701.328.1645

E-mail: dohcshsadm@nd.gov www.ndhealth.gov/cshs



Questions?

