

In-Clinic Handbook

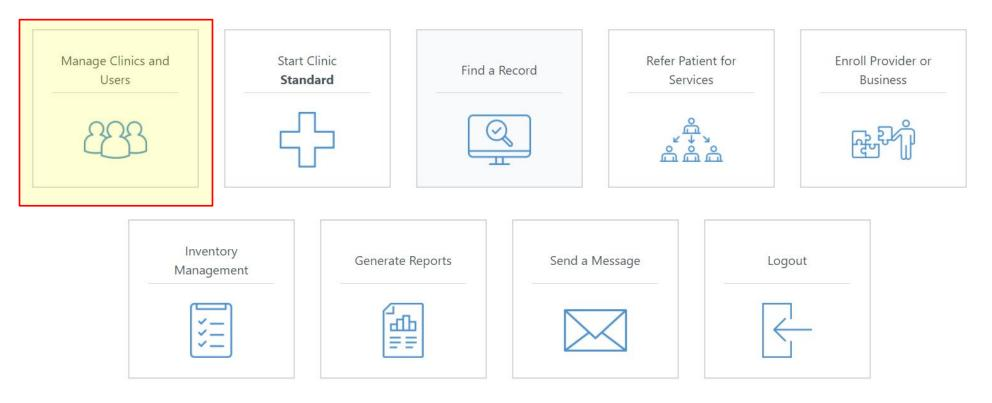


Contents

- Creating a Clinic
- Editing a Clinic
- Conducting a Clinic
- Inventory Management



Step 1: From main menu, select Manage Clinics and Users



Step 2: Select **Create Clinic**

	Home Clin	nics Records Search Data	Transfer Inventory Mana Change Password C	agement Item Type ounties Customized Repo	Manufacturer Message Board orts	Create New User				
Clinics Listing										
Search: O All O Upcoming O Past O Closed Search Reset										
Date ↓ î	County	Venue Name	Registered ↓↑	Menu		Action				
09/01/2020	Carroll	Elmer Wolfe Elem.	16	» Registration List » Clinic Activity	» View/Edit Clinic » Customized Report	Delete				
09/01/2020	Carroll	Westminster West Middle	81	» Registration List » Clinic Activity	» View/Edit Clinic » Customized Report	Delete				
09/03/2020	Carroll	Northwest Middle	31	» Registration List » Clinic Activity	» View/Edit Clinic » Customized Report	Delete				
09/03/2020	Carroll	South Carroll High	29	» Registration List » Clinic Activity	» View/Edit Clinic » Customized Report	Delete				

Step 4: Select **Clinic Type**

Create Clini	c				General - All types of vaccines for
Number of Patien	its Registered: 0				people of all ages
Clinic Type *		-			Childhood - All childhood vaccines
General			\$		
General Childhood Flu School Flu Children 8	ጵ Adults			ce Information?	Flu – Flu vaccinations for all ages
Public Private			Yes No		School Flu - School-located
Services Provide	d *		Open to *		clinics. Free vaccines for children,
Testing	Vaccination	Screening	All Ages	Children	□Ad insurance information required for
Anti-Viral Distribution			Seniors	Other	school staff
County *		Organization *		Venue *	
Select		 Select an Option 		 Select an Option 	T
Setting					
Select		\$			
Data Tima Lasa	4 *				

Date, Time, Location

Clinic Date *	Start Time *		End Time *		Address *		
	9:00 🗘	AM 🗘	5:00 🗘	PM 🗘	Address		
Add Another Date					Zip Code *	City *	State *
					7!	C11.	C1-1-

Step 5: Select **Clinic Details**

Public Clinics appear in the Find a Clinic search at

www.marylandvax.org

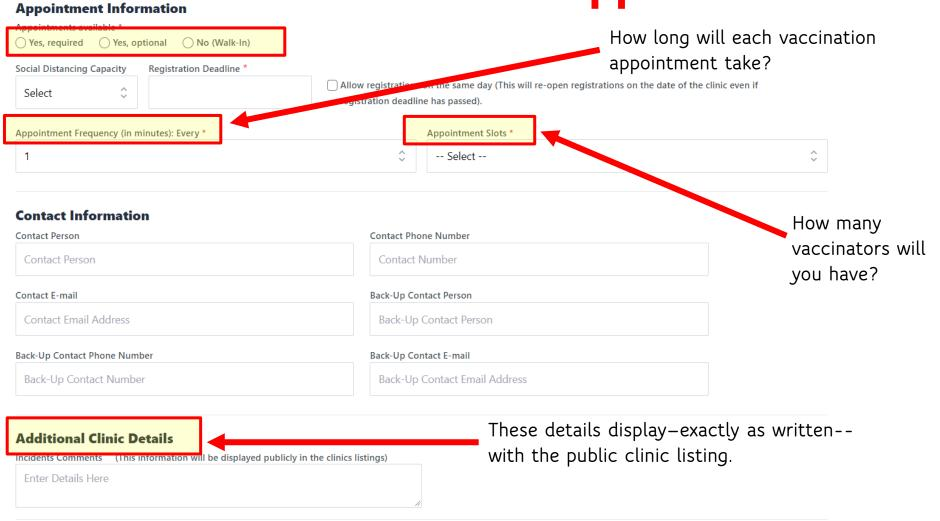
Private Clinics get a unique link you can send to targeted patients. You will be emailed the link. You also can get it by going into View/Edit Clinic– the link will appear next to where you selected Private Clinic.

Is clinic public	or private? "		doneet moara	nce Information?		
O O Public Private			○ Yes ○ No			
Services Provi	ded *		Open to *			
Testing	Vaccination	C Screening	All Ages	Children	Adults	
Anti-Viral Distribut	ion		Seniors	Other		
County *		Organization *		Venue *		
Select		 Select an Option 		 Select an Option 		Ŧ
Setting						
Setting Select			to add multip ne same locat			
	ocation	Click here	•			
Select	ocation Start Time *	Click here	•			
Select Date, Time, Lo	Start Time *	dates at th	ne same locat			
Select Date, Time, Lo	Start Time * 9:00 AM	dates at th	Address *		State *	
Select Date, Time, Lo Clinic Date *	Start Time * 9:00 AM	dates at th	Address	ion.	State *	

Appointment Information

Appointments available * Ves, required Yes, optional No (Walk-In) Social Distancing Capacity Registration Deadline *

Step 6: Select **Appointment Details**



Step 7: Select **Staffing and Vaccinations Offered**

Submit

Cancel

If you know who's working, enter their names

here.

Lead Tester's Name

Lead lester's Name

Registration and Staff

Clinic Staff

Clinic Staff Person's Name

Add more staff

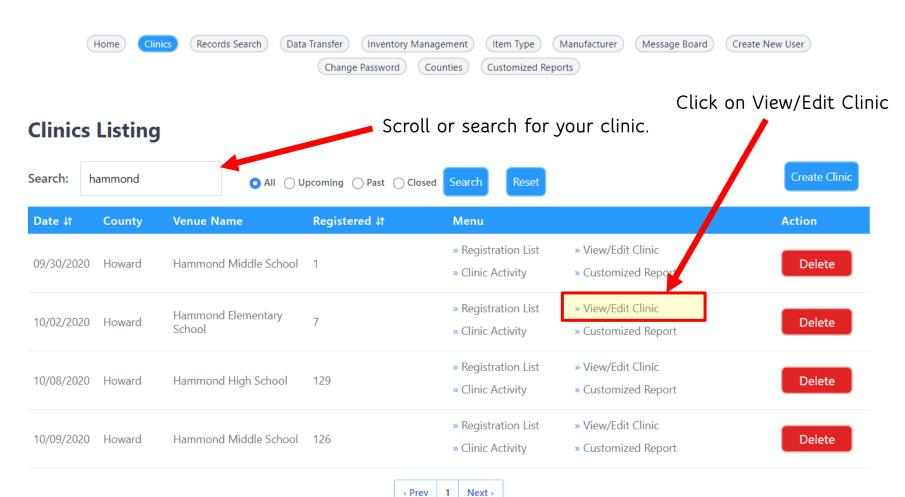
Vaccinations I Measles, Mumps, Rubella DTaP Men8 Varicella (chickenpox) Hepatitis A Hib Pneumococcal Pneumonia (PCV13) Rotavirus Td Td Influenza (IIV)

Editing a Clinic

Editing a Clinic

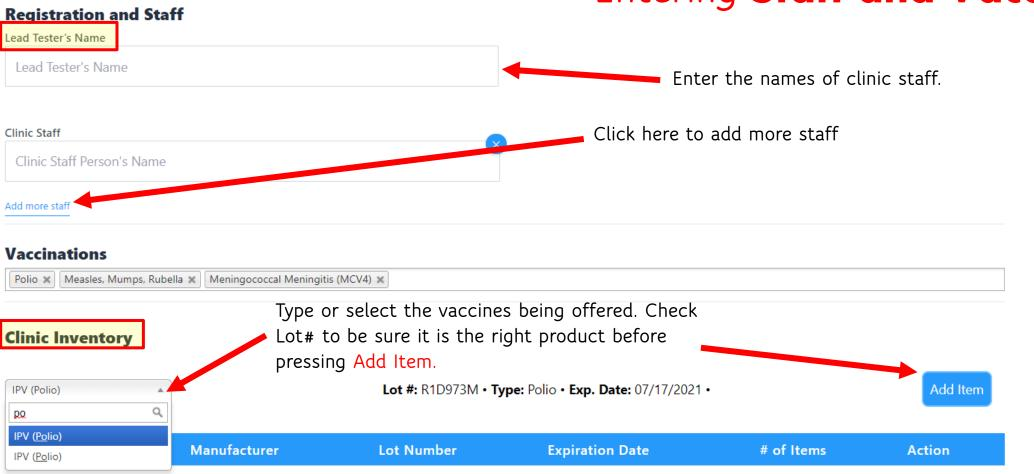
clinic

Step 1: Go to **Clinic Listings**

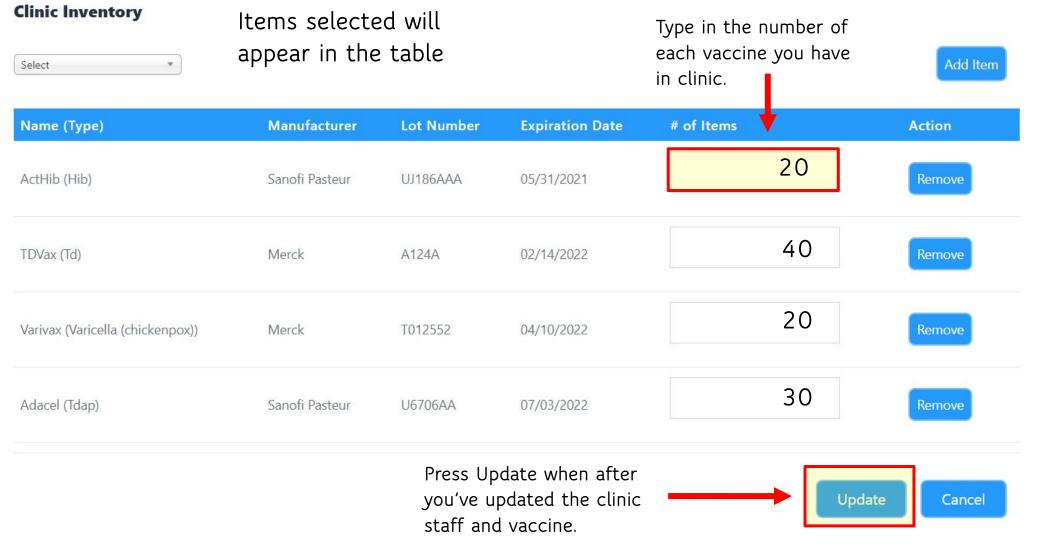


Editing a Clinic

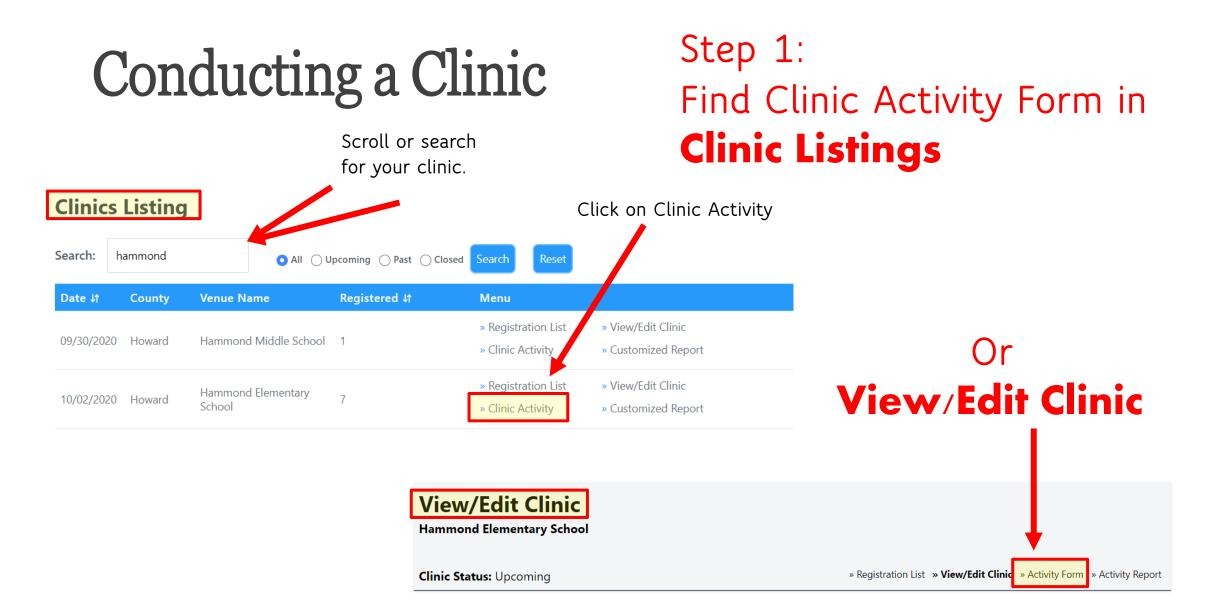
Step 2: Entering **Staff and Vaccines**



Editing a Clinic Step 3: Entering Vaccine Supply for Clinic

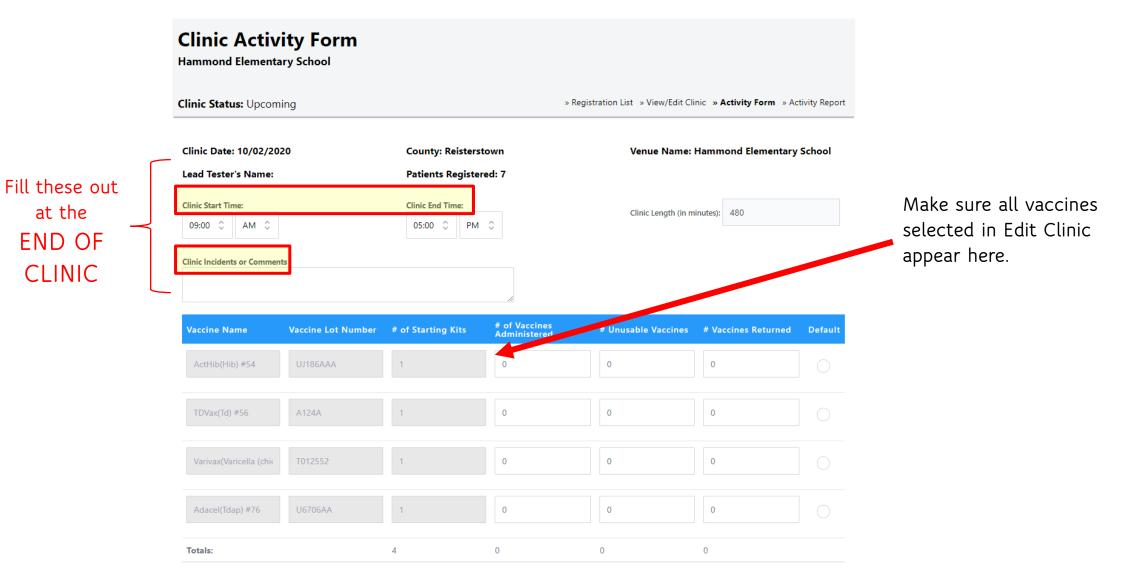


Conducting a Clinic

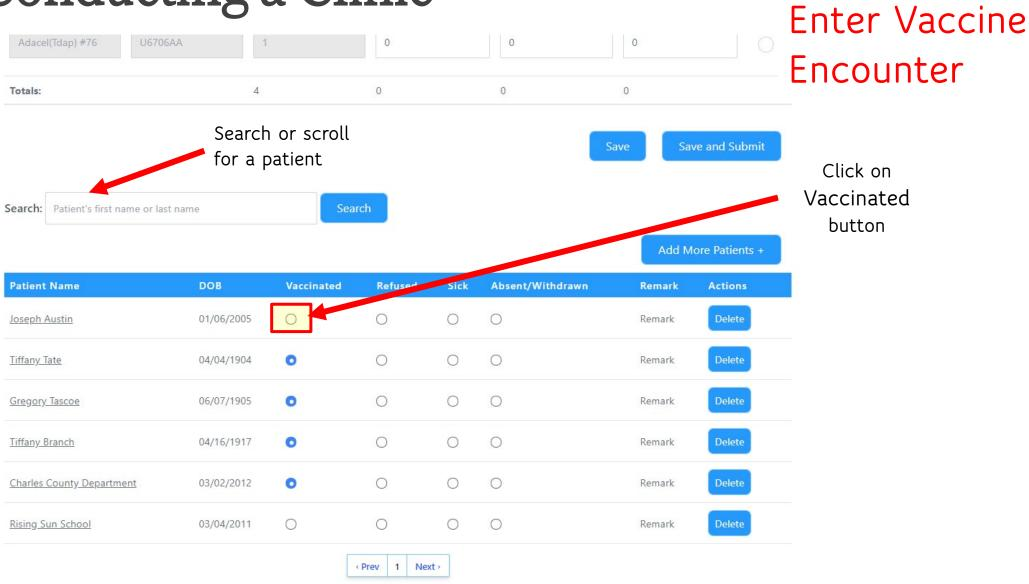


Number of Patients Registered: 7

Conducting a Clinic



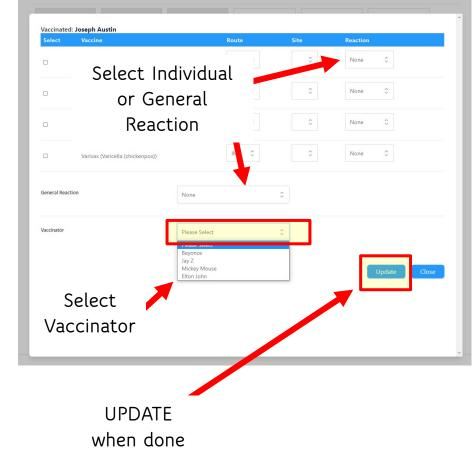
Conducting a Clinic

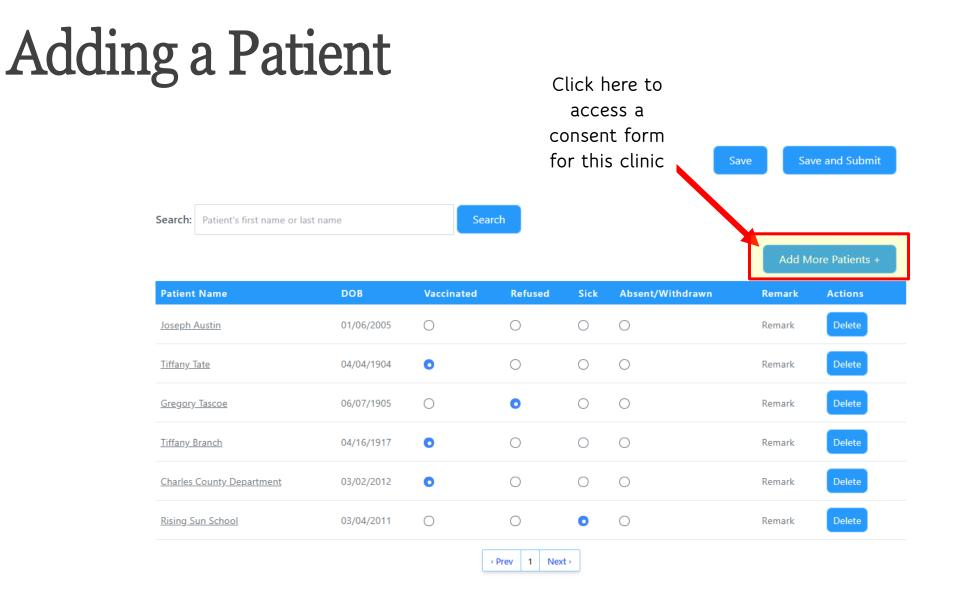


Step 2:

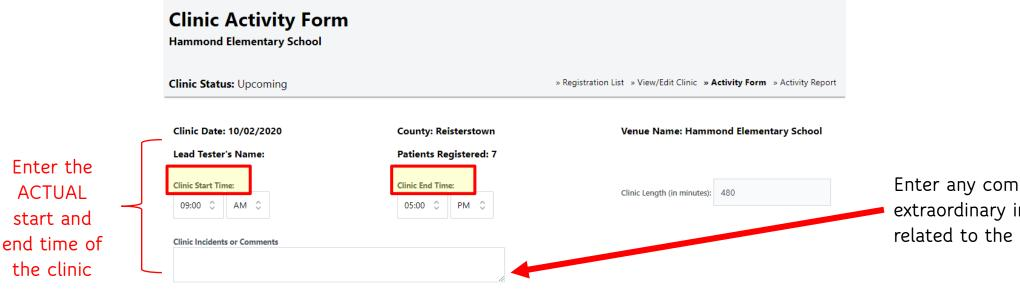
Conducting a Clinic Step 2: Enter Vaccine Encounters

Select	Vaccine	Select the	Route	Site	Reaction
	ActHib (Hib)	vaccine(s)	15.4	¢	None 🗘
	Adacel (Tdap)	administere	ed	\$	Select Route and Site
	TDVax (Td)		IM ¢	RA LA	None 🗘
	Varivax (Varicella (ch	hickenpox))	IM Ç	\$	None 🗘
General Reaction		None		Ş	
/accinator		Please S	elect	0	





Closing a Clinic



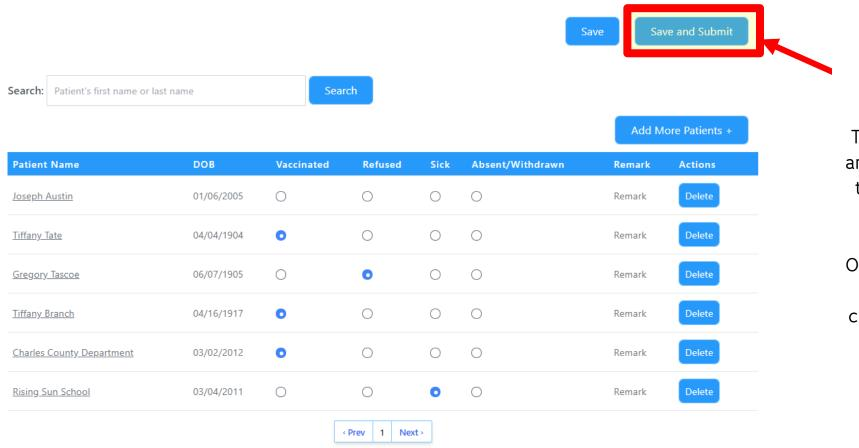
Vaccine Name	Vaccine Lot Number	# of Starting Kits	# of Vaccines Administered	# Unusable Vaccines	# Vaccines Returned	Default
ActHib(Hib) #54	UJ186AAA	1	0	0	0	
TDVax(Td) #56	A124A	1	0	0	0	
Varivax(Varicella (chi	T012552	1	0	0	0	
Adacel(Tdap) #76	U6706AA	1	0	0	0	
Totals:		4	0	0	0	

Enter any comments or extraordinary incidents related to the clinic.

© Multi-State Partnership for Prevention © Multi-State Partnership for Prevention

Step 3: Save and Submit

Closing a Clinic



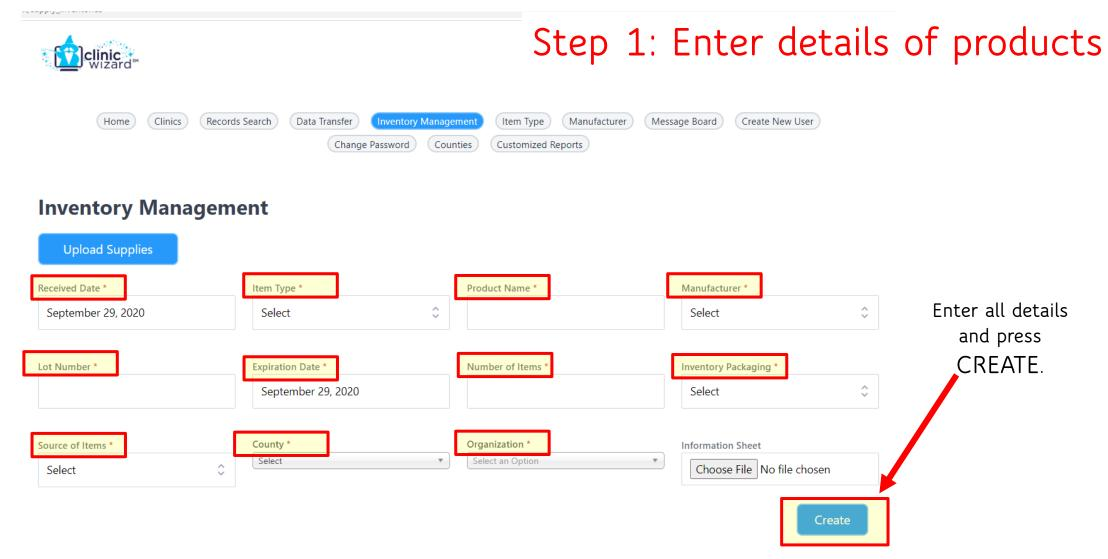
Press this after all encounter have been entered.

This CLOSES THE CLINIC and sends the information to your IIS, EHR, and/or billing system.

Only Super Administrators will be able to make changes after submitting.

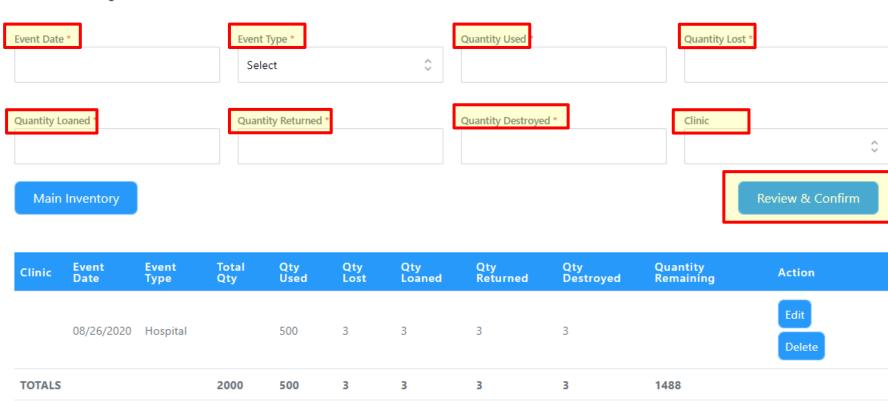
Inventory Management

Adding New Inventory



Entering Inventory Events

Enter details of event where product was used.



New Entry for Gloves (Received 08/01/2020)

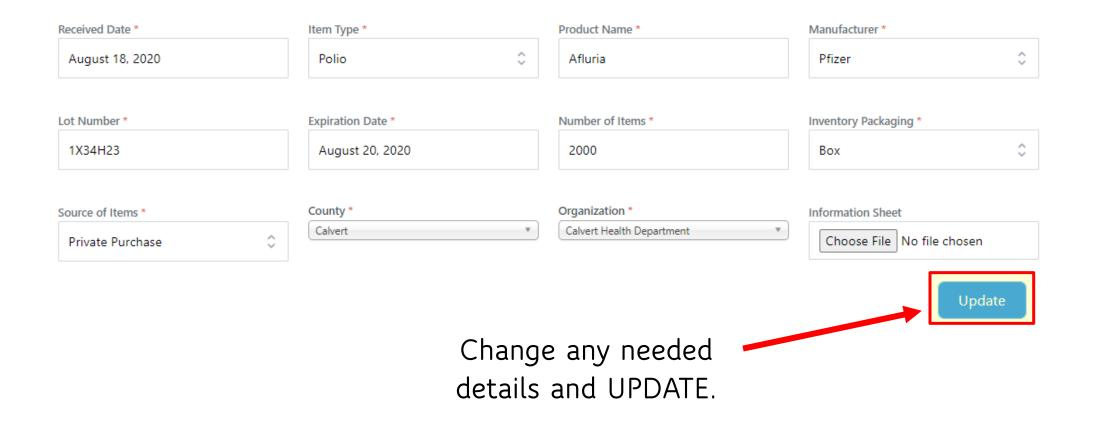
Editing Inventory



Qty **Expiration Starting** Current Qty Lot Qty Item Type **Item Name** Manufacturer Pkg Actions Source Qty Lost Loaned Qty Number Date Used 1488 HPV 1X34H24 08/26/2020 2000 Edit Gloves MedImmune VFC 500 3 3 De Case Hepatitis B 2000 Cotton Balls GlaxoSmithKline Borrowed 1X34H23 08/20/2020 2000 Case 0 0 0 Edit De Meningococcal Edit De 1805 Get Well GlaxoSmithKline VFC 1X34H23 08/19/2020 2000 173 Meningitis Unit 6 5 (MCV4) 2000 Edit De HPV Get Well GlaxoSmithKline Borrowed 1X34H 08/26/2020 2000 Case 0 0 0 Private Polio 1X34H23 08/20/2020 2000 Box 2000 Edit <u>Afluria</u> Pfizer 0 0 0 Purchase

vaccine.

Editing Inventory



When You Need Assistance

PrepMod Help Desk 888-503-0515

techsupport@vaccineconsent.com 8 a.m. to 8 p.m. Monday thru Friday