



Division of Vital Records

Direct Comments or Questions to: Carmell Barth (701) 328-2303 vitalrec@state.nd.us

MISSION STATEMENT NORTH DAKOTA STATE DEPARTMENT OF HEALTH

We, as public employees, are dedicated to the goal of assuring that North Dakota is a healthy place to live and to the belief that each person should have an equal opportunity to enjoy good health. To accomplish this mission, we are committed to the promotion of healthy lifestyles, protection and enhancement of the environment, and provision of quality health care services for the people of North Dakota.

Promoting A Healthier Tomorrow

It should be understood that all data concerning induced termination of pregnancy, reported by the North Dakota Department of Health, Division of Vital Records, is based on events that occur within North Dakota only. North Dakota participates in a Vital Events Exchange Agreement with the rest of the United States and Canada to exchange information on vital events. North Dakota birth and death events occurring out of state are reported back to the Division of Vital Records on a regular basis. Induced termination of pregnancy is not included in this agreement.

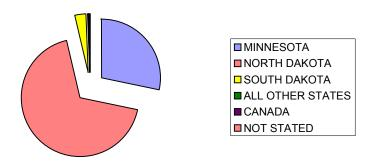
Because no complete number of resident events is available, no rates are calculated. If the reader is interested in ratios, based on the number of live births or pregnancies, he should contact the Division of Vital Records at the contact information listed on the cover of this report.

To insure confidentiality of the individual, cross tabulation of this sensitive data set is limited. If requesting further data, no values that occur less than five times are reported.

INDUCED TERMINATION OF PREGNANCY BY STATE OF RESIDENCE

STATE OF RESIDENCE	NUMBER OF EVENTS
MINNESOTA	351
NORTH DAKOTA	847
SOUTH DAKOTA	37
ALL OTHER STATES	2
CANADA	4
NOT STATED	1
OCCURRENCE TOTAL	1242

NORTH DAKOTA OCCURRENCE INDUCED TERMINATION OF PREGNANCY BY STATE OF RESIDENCE, 1998



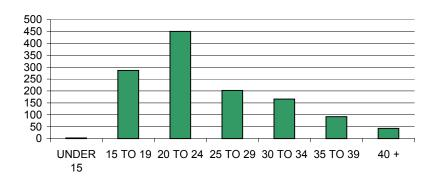
INDUCED TERMINATION OF PREGNANCY BY GOVERNOR'S PLANNING REGION OF RESIDENCE

REGION	NUMBER OF EVENTS
OUT OF STATE	395
I	15
II	119
III	46
IV	170
V	269
VI	62
VII	149
VIII	17
OCCURRENCE TOTAL	1242

INDUCED TERMINATION OF PREGNANCY BY AGE OF WOMAN

NUMBER OF EVENTS
3
286
450
202
166
92
43
1242

NORTH DAKOTA OCCURRENCE INDUCED TERMINATION OF PREGNANCY BY AGE GROUP, 1998



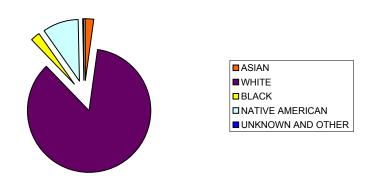
INDUCED TERMINATION OF PREGNANCY BY LEVEL OF EDUCATION

NUMBER OF EVENTS
194
500
318
133
54
43
1242

INDUCED TERMINATION OF PREGNANCY BY RACE

RACE	NUMBER OF EVENTS
ASIAN	28
WHITE	1063
BLACK	29
NATIVE AMERICAN	119
UNKNOWN AND OTHER	3
OCCURRENCE TOTAL	1242

NORTH DAKOTA OCCURRENCE INDUCED TERMINATION OF PREGNANCY BY RACE OF WOMAN, 1998



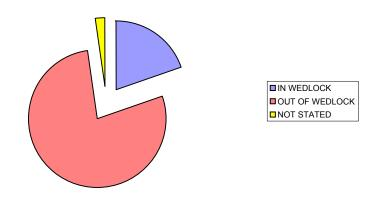
INDUCED TERMINATION OF PREGNANCY BY NUMBER OF LIVING CHILDREN

NUMBER OF LIVING CHILDREN	NUMBER OF EVENTS
NONE	603
ONE	291
TWO	210
THREE	94
FOUR	36
FIVE OR MORE	6
NOT STATED	2
OCCURRENCE TOTAL	1242

INDUCED TERMINATION OF PREGNANCY BY WEDLOCK STATUS

WEDLOCK STATUS	NUMBER OF EVENTS
IN WEDLOCK OUT OF WEDLOCK NOT STATED	245 968 29
OCCURRENCE TOTAL	1242

NORTH DAKOTA OCCURRENCE INDUCED TERMINATION OF PREGNANCY BY WEDLOCK STATUS, 1998



INDUCED TERMINATION OF PREGNANCY BY NUMBER OF PREVIOUS INDUCED TERMINATIONS

NUMBER OF PREVIOUS INDUCED TERMINATIONS	NUMBER OF EVENTS
NONE	896
ONE	243
TWO	72
THREE	16
FOUR OR MORE	13
NOT STATED	2
OCCURRENCE TOTAL	1242

INDUCED TERMINATION OF PREGNANCY BY WEEKS GESTATION

WEEKS GESTATION	NUMBER OF EVENTS
FOUR	4
FIVE	24
SIX	174
SEVEN	267
EIGHT	218
NINE	191
TEN	85
ELEVEN	68
TWELVE	65
THIRTEEN	67
FOURTEEN	38
FIFTEEN	24
SIXTEEN OR MORE	5
UNKNOWN OR NOT STATED	12
OCCURRENCE TOTAL	1242

INDUCED TERMINATION OF PREGNANCY BY MONTH OF TERMINATION

MONTH OF TERMINATION	NUMBER OF EVENTS
JANUARY	122
FEBRUARY	100
MARCH	111
APRIL	92
MAY	97
JUNE	99
JULY	78
AUGUST	103
SEPTEMBER	104
OCTOBER	133
NOVEMBER	94
DECEMBER	109
OCCURRENCE TOTAL	1242

NORTH DAKOTA OCCURRENCE INDUCED TERMINATION OF PREGNANCY BY MONTH OF OCCURRENCE, 1998

