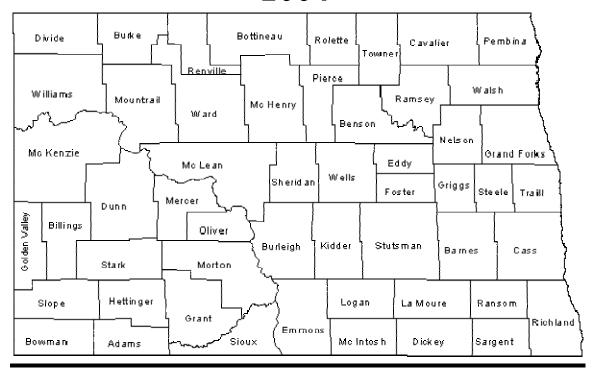
NORTH DAKOTA OCCURRENCE INDUCED TERMINATION OF PREGNANCY DATA 2004





Division of Vital Records

Direct Comments or Questions to: Carmell Barth (701) 328-2303 vitalrec@state.nd.us

MISSION STATEMENT NORTH DAKOTA STATE DEPARTMENT OF HEALTH

We, as public employees, are dedicated to the goal of assuring that North Dakota is a healthy place to live and to the belief that each person should have an equal opportunity to enjoy good health. To accomplish this mission, we are committed to the promotion of healthy lifestyles, protection and enhancement of the environment, and provision of quality health care services for the people of North Dakota.

Promoting A Healthier Tomorrow

NORTH DAKOTA OCCURRENCE INDUCED TERMINATION OF PREGNANCY DATA

It should be understood that all data, concerning induced termination of pregnancy reported by the North Dakota Department of Health, Division of Vital Records, is based on events that occur within North Dakota only. North Dakota participates in a Vital Events Exchange Agreement with the rest of the United States and Canada to exchange information on vital events. North Dakota birth and death events occurring out of state are reported back to the Division of Vital Records on a regular basis. Induced termination of pregnancy is not included in this agreement.

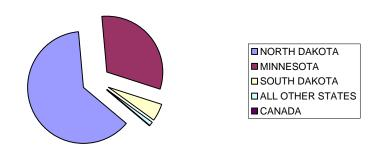
Because no complete number of resident events is available, no rates are calculated. If the reader is interested in ratios, based on the number of live births or pregnancies, he should contact the Division of Vital Records at the contact information listed on the cover of this report.

To insure confidentiality of the individual, cross tabulation of this sensitive data set is limited. If requesting further data, no values that occur less than five times are reported.

INDUCED TERMINATION OF PREGNANCY BY STATE OF RESIDENCE

STATE OF RESIDENCE	NUMBER OF EVENTS
NORTH DAKOTA	848
MINNESOTA	426
SOUTH DAKOTA	68
ALL OTHER STATES	14
CANADA	1
OCCURRENCE TOTAL	1357

NORTH DAKOTA OCCURRENCE INDUCED TERMINATION OF PREGNANCY BY STATE OF RESIDENCE, 2004



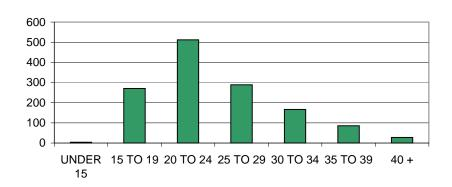
INDUCED TERMINATION OF PREGNANCY BY GOVERNOR'S PLANNING REGION OF RESIDENCE

REGION	NUMBER OF EVENTS
OUT OF STATE	510
1	20
II	111
III	48
IV	159
V	317
VI	38
VII	131
VIII	23
OCCURRENCE TOTAL	1357

INDUCED TERMINATION OF PREGNANCY BY AGE OF WOMAN

AGE GROUP	NUMBER OF EVENTS
UNDER 15	4
15 TO 19	271
20 TO 24	512
25 TO 29	289
30 TO 34	167
35 TO 39	86
40 +	28
OCCURRENCE TOTAL	1357

NORTH DAKOTA OCCURRENCE INDUCED TERMINATION OF PREGNANCY BY AGE GROUP, 2004



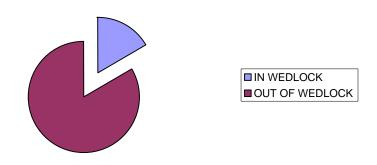
INDUCED TERMINATION OF PREGNANCY BY LEVEL OF EDUCATION

LEVEL OF EDUCATION	NUMBER OF EVENTS
LESS THAN HIGH SCHOOL DIPLOMA	233
HIGH SCHOOL DIPLOMA	419
SOME COLLEGE	533
FOUR YEAR COLLEGE DEGREE	141
GRADUATE LEVEL COLLEGE	24
NOT STATED	7
OCCURRENCE TOTAL	1357

INDUCED TERMINATION OF PREGNANCY BY WEDLOCK STATUS

WEDLOCK STATUS	NUMBER OF EVENTS
IN WEDLOCK OUT OF WEDLOCK	226 1131
OCCURRENCE TOTAL	1357

NORTH DAKOTA OCCURRENCE INDUCED TERMINATION OF PREGNANCY BY WEDLOCK STATUS, 2004



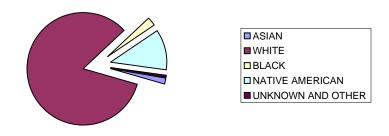
INDUCED TERMINATION OF PREGNANCY BY NUMBER OF LIVING CHILDREN

NUMBER OF LIVING CHILDREN	NUMBER OF EVENTS
NONE	607
ONE	340
TWO	239
THREE	101
FOUR	49
FIVE OR MORE	21
OCCURRENCE TOTAL	1357

INDUCED TERMINATION OF PREGNANCY BY RACE

RACE	NUMBER OF EVENTS
ASIAN	23
WHITE	1133
BLACK	35
NATIVE AMERICAN	157
UNKNOWN AND OTHER	9
OCCURRENCE TOTAL	1357

NORTH DAKOTA OCCURRENCE INDUCED TERMINATION OF PREGNANCY BY RACE OF WOMAN, 2004



INDUCED TERMINATION OF PREGNANCY BY NUMBER OF PREVIOUS INDUCED TERMINATIONS

NUMBER OF PREVIOUS INDUCED TERMINATIONS	NUMBER OF EVENTS
NONE	963
ONE	269
TWO	90
THREE	26
FOUR OR MORE	9
OCCURRENCE TOTAL	1357

INDUCED TERMINATION OF PREGNANCY BY WEEKS GESTATION

WEEKS GESTATION	NUMBER OF EVENTS
FIVE OR LESS	36
SIX	149
SEVEN	274
EIGHT	246
NINE	161
TEN	129
ELEVEN	140
TWELVE	96
THIRTEEN	59
FOURTEEN	39
FIFTEEN	21
SIXTEEN OR MORE	7
OCCURRENCE TOTAL	1357

INDUCED TERMINATION OF PREGNANCY BY MONTH OF TERMINATION

MONTH OF TERMINATION	NUMBER OF EVENTS
JANUARY	130
FEBRUARY	119
MARCH	120
APRIL	114
MAY	84
JUNE	101
JULY	147
AUGUST	101
SEPTEMBER	125
OCTOBER	132
NOVEMBER	89
DECEMBER	95
OCCURRENCE TOTAL	1357

NORTH DAKOTA OCCURRENCE INDUCED TERMINATION OF PREGNANCY BY MONTH OF OCCURRENCE, 2004

