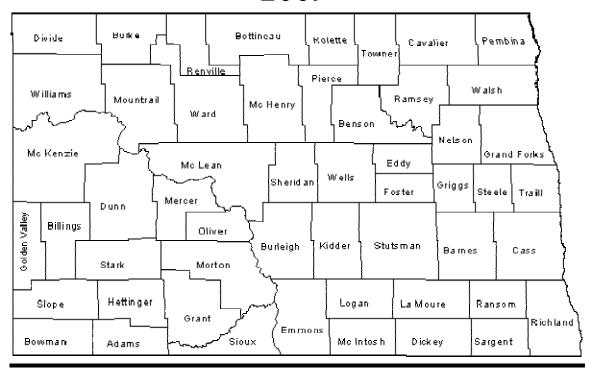
NORTH DAKOTA OCCURRENCE INDUCED TERMINATION OF PREGNANCY DATA 2009





Division of Vital Records

Direct Comments or Questions to: Carmell Barth (701) 328-2303 vitalrec@state.nd.us

MISSION STATEMENT NORTH DAKOTA STATE DEPARTMENT OF HEALTH

We, as public employees, are dedicated to the goal of assuring that North Dakota is a healthy place to live and to the belief that each person should have an equal opportunity to enjoy good health. To accomplish this mission, we are committed to the promotion of healthy lifestyles, protection and enhancement of the environment, and provision of quality health care services for the people of North Dakota.

Promoting A Healthier Tomorrow

NORTH DAKOTA OCCURRENCE INDUCED TERMINATION OF PREGNANCY DATA

It should be understood that all data, concerning induced termination of pregnancy reported by the North Dakota Department of Health, Division of Vital Records, is based on events that occur within North Dakota only. North Dakota participates in a Vital Events Exchange Agreement with the rest of the United States and Canada to exchange information on vital events. North Dakota birth and death events occurring out of state are reported back to the Division of Vital Records on a regular basis. Induced termination of pregnancy is not included in this agreement.

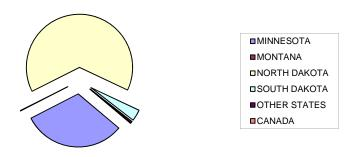
Because no complete number of resident events is available, no rates are calculated. If the reader is interested in ratios, based on the number of live births or pregnancies, he should contact the Division of Vital Records at the contact information listed on the cover of this report.

To insure confidentiality of the individual, cross tabulation of this sensitive data set is limited. If requesting further data, no values that occur less than five times are reported.

INDUCED TERMINATION OF PREGNANCY BY STATE OF RESIDENCE

STATE OF RESIDENCE	NUMBER OF EVENTS
MINNESOTA	404
MONTANA	2
NORTH DAKOTA	831
SOUTH DAKOTA	45
OTHER STATES	6
CANADA	2
OCCURRENCE TOTAL	1290

NORTH DAKOTA OCCURRENCE INDUCED TERMINATION OF PREGNANCY BY STATE OF RESIDENCE, 2009



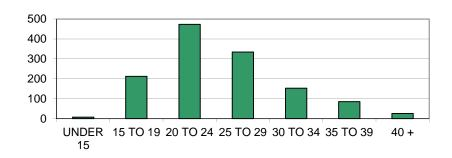
INDUCED TERMINATION OF PREGNANCY BY GOVERNOR'S PLANNING REGION OF RESIDENCE

REGION	NUMBER OF EVENTS
OUT OF STATE	459
1	35
II	111
III	48
IV	120
V	307
VI	43
VII	142
VIII	25
OCCURRENCE TOTAL	1290

INDUCED TERMINATION OF PREGNANCY BY AGE OF WOMAN

AGE GROUP	NUMBER OF EVENTS
UNDER 15	7
15 TO 19	212
20 TO 24	473
25 TO 29	334
30 TO 34	153
35 TO 39	85
40 +	26
OCCURRENCE TOTAL	1290

NORTH DAKOTA OCCURRENCE INDUCED TERMINATION OF PREGNANCY BY AGE GROUP, 2009



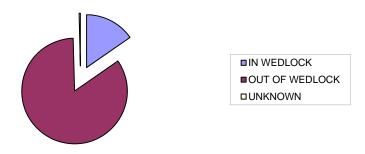
INDUCED TERMINATION OF PREGNANCY BY LEVEL OF EDUCATION

LEVEL OF EDUCATION	NUMBER OF EVENTS
LESS THAN HIGH SCHOOL DIPLOMA HIGH SCHOOL DIPLOMA SOME COLLEGE FOUR YEAR COLLEGE DEGREE GRADUATE LEVEL COLLEGE NOT STATED	199 339 525 188 32
OCCURRENCE TOTAL	1290

INDUCED TERMINATION OF PREGNANCY BY WEDLOCK STATUS

WEDLOCK STATUS	NUMBER OF EVENTS
IN WEDLOCK OUT OF WEDLOCK UNKNOWN	198 1087 5
OCCURRENCE TOTAL	1290

NORTH DAKOTA OCCURRENCE INDUCED TERMINATION OF PREGNANCY BY WEDLOCK STATUS, 2009



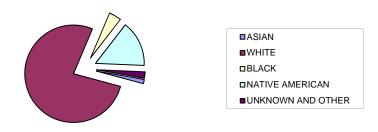
INDUCED TERMINATION OF PREGNANCY BY NUMBER OF LIVING CHILDREN

NUMBER OF LIVING CHILDREN	NUMBER OF EVENTS
NONE	516
ONE	321
TWO	251
THREE	131
FOUR	50
FIVE OR MORE	21
OCCURRENCE TOTAL	1290

INDUCED TERMINATION OF PREGNANCY BY RACE

RACE	NUMBER OF EVENTS
ASIAN	18
WHITE	996
BLACK	53
NATIVE AMERICAN	196
UNKNOWN AND OTHER	27
OCCURRENCE TOTAL	1290

NORTH DAKOTA OCCURRENCE INDUCED TERMINATION OF PREGNANCY BY RACE OF WOMAN, 2009



INDUCED TERMINATION OF PREGNANCY BY NUMBER OF PREVIOUS INDUCED TERMINATIONS

NUMBER OF PREVIOUS INDUCED TERMINATIONS	NUMBER OF EVENTS
NONE	887
ONE	262
TWO	90
THREE	33
FOUR OR MORE	18
OCCURRENCE TOTAL	1290

INDUCED TERMINATION OF PREGNANCY BY WEEKS GESTATION

WEEKS GESTATION	NUMBER OF EVENTS
FIVE OR LESS	173
SIX	240
SEVEN	277
EIGHT	162
NINE	121
TEN	72
ELEVEN	84
TWELVE	72
THIRTEEN	54
FOURTEEN	21
FIFTEEN	12
SIXTEEN OR MORE	2
OCCURRENCE TOTAL	1290

INDUCED TERMINATION OF PREGNANCY BY MONTH OF TERMINATION

MONTH OF TERMINATION	NUMBER OF EVENTS
JANUARY	117
FEBRUARY	101
MARCH	84
APRIL	133
MAY	80
JUNE	106
JULY	115
AUGUST	110
SEPTEMBER	129
OCTOBER	102
NOVEMBER	95
DECEMBER	118
OCCURRENCE TOTAL	1290

NORTH DAKOTA OCCURRENCE INDUCED TERMINATION OF PREGNANCY BY MONTH OF OCCURRENCE, 2009

