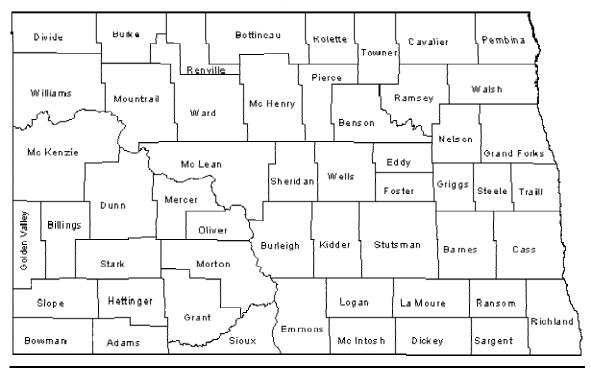
NORTH DAKOTA OCCURRENCE INDUCED TERMINATION OF PREGNANCY DATA 2010





Division of Vital Records

Direct Comments or Questions to: Carmell Barth (701) 328-2303 vitalrec@state.nd.us

MISSION STATEMENT NORTH DAKOTA STATE DEPARTMENT OF HEALTH

We, as public employees, are dedicated to the goal of assuring that North Dakota is a healthy place to live and to the belief that each person should have an equal opportunity to enjoy good health. To accomplish this mission, we are committed to the promotion of healthy lifestyles, protection and enhancement of the environment, and provision of quality health care services for the people of North Dakota.

Promoting A Healthier Tomorrow

NORTH DAKOTA OCCURRENCE INDUCED TERMINATION OF PREGNANCY DATA

It should be understood that all data, concerning induced termination of pregnancy reported by the North Dakota Department of Health, Division of Vital Records, is based on events that occur within North Dakota only. North Dakota participates in a Vital Events Exchange Agreement with the rest of the United States and Canada to exchange information on vital events. North Dakota birth and death events occurring out of state are reported back to the Division of Vital Records on a regular basis. Induced termination of pregnancy is not included in this agreement.

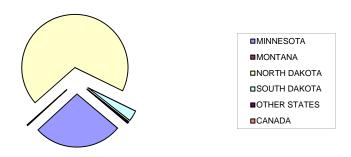
Because no complete number of resident events is available, no rates are calculated. If the reader is interested in ratios, based on the number of live births or pregnancies, he should contact the Division of Vital Records at the contact information listed on the cover of this report.

To insure confidentiality of the individual, cross tabulation of this sensitive data set is limited. If requesting further data, no values that occur less than five times are reported.

INDUCED TERMINATION OF PREGNANCY BY STATE OF RESIDENCE

STATE OF RESIDENCE	NUMBER OF EVENTS
MINNESOTA	349
MONTANA	4
NORTH DAKOTA	888
SOUTH DAKOTA	43
OTHER STATES	5
CANADA	2
OCCURRENCE TOTAL	1291

NORTH DAKOTA OCCURRENCE INDUCED TERMINATION OF PREGNANCY BY STATE OF RESIDENCE, 2010



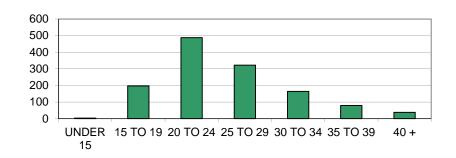
INDUCED TERMINATION OF PREGNANCY BY GOVERNOR'S PLANNING REGION OF RESIDENCE

REGION	NUMBER OF EVENTS
OUT OF STATE	401
1	31
II	110
III	53
IV	138
V	311
VI	52
VII	156
VIII	39
OCCURRENCE TOTAL	1291

INDUCED TERMINATION OF PREGNANCY BY AGE OF WOMAN

AGE GROUP	NUMBER OF EVENTS
UNDER 15	3
15 TO 19	197
20 TO 24	488
25 TO 29	322
30 TO 34	164
35 TO 39	79
40 +	38
OCCURRENCE TOTAL	1291

NORTH DAKOTA OCCURRENCE INDUCED TERMINATION OF PREGNANCY BY AGE GROUP, 2010



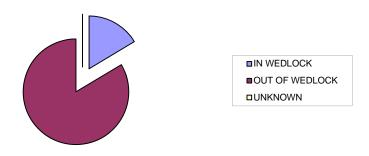
INDUCED TERMINATION OF PREGNANCY BY LEVEL OF EDUCATION

LEVEL OF EDUCATION	NUMBER OF EVENTS
LESS THAN HIGH SCHOOL DIPLOMA	181
HIGH SCHOOL DIPLOMA	384
SOME COLLEGE	505
FOUR YEAR COLLEGE DEGREE	159
GRADUATE LEVEL COLLEGE	51
NOT STATED	11
OCCURRENCE TOTAL	1291

INDUCED TERMINATION OF PREGNANCY BY WEDLOCK STATUS

WEDLOCK STATUS	NUMBER OF EVENTS
IN WEDLOCK OUT OF WEDLOCK UNKNOWN	212 1079 0
OCCURRENCE TOTAL	1291

NORTH DAKOTA OCCURRENCE INDUCED TERMINATION OF PREGNANCY BY WEDLOCK STATUS, 2010



INDUCED TERMINATION OF PREGNANCY BY NUMBER OF LIVING CHILDREN

NUMBER OF LIVING CHILDREN	NUMBER OF EVENTS
NONE	538
ONE	359
TWO	229
THREE	103
FOUR	40
FIVE OR MORE	22
OCCURRENCE TOTAL	1291

INDUCED TERMINATION OF PREGNANCY BY RACE

RACE	NUMBER OF EVENTS
ASIAN	48
WHITE	1026
BLACK	0
NATIVE AMERICAN	169
UNKNOWN AND OTHER	48
OCCURRENCE TOTAL	1291

NORTH DAKOTA OCCURRENCE INDUCED TERMINATION OF PREGNANCY BY RACE OF WOMAN, 2010



INDUCED TERMINATION OF PREGNANCY BY NUMBER OF PREVIOUS INDUCED TERMINATIONS

NUMBER OF PREVIOUS INDUCED TERMINATIONS	NUMBER OF EVENTS
NONE	853
ONE	280
TWO	108
THREE	36
FOUR OR MORE	14
OCCURRENCE TOTAL	1291

INDUCED TERMINATION OF PREGNANCY BY WEEKS GESTATION

WEEKS GESTATION	NUMBER OF EVENTS
FIVE OR LESS	137
SIX	281
SEVEN	309
EIGHT	173
NINE	115
TEN	90
ELEVEN	68
TWELVE	54
THIRTEEN	31
FOURTEEN	15
FIFTEEN	16
SIXTEEN OR MORE	2
OCCURRENCE TOTAL	1291

INDUCED TERMINATION OF PREGNANCY BY MONTH OF TERMINATION

MONTH OF TERMINATION	NUMBER OF EVENTS
JANUARY	99
FEBRUARY	130
MARCH	137
APRIL	96
MAY	79
JUNE	121
JULY	112
AUGUST	138
SEPTEMBER	88
OCTOBER	91
NOVEMBER	82
DECEMBER	118
OCCURRENCE TOTAL	1291

NORTH DAKOTA OCCURRENCE INDUCED TERMINATION OF PREGNANCY BY MONTH OF OCCURRENCE, 2010

