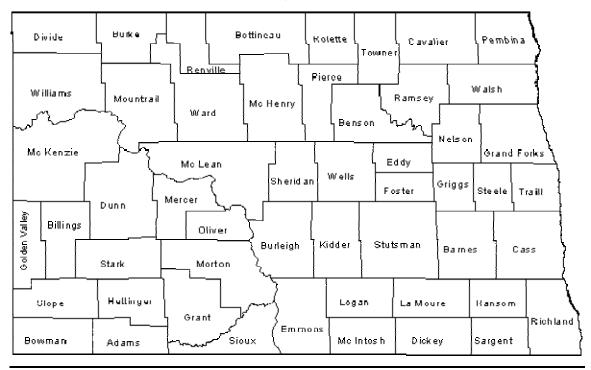
NORTH DAKOTA OCCURRENCE INDUCED TERMINATION OF PREGNANCY DATA 2011





Division of Vital Records

Direct Comments or Questions to: Carmell Barth (701) 328-2303 vitalrec@state.nd.us

MISSION STATEMENT NORTH DAKOTA STATE DEPARTMENT OF HEALTH

We, as public employees, are dedicated to the goal of assuring that North Dakota is a healthy place to live and to the belief that each person should have an equal opportunity to enjoy good health. To accomplish this mission, we are committed to the promotion of healthy lifestyles, protection and enhancement of the environment, and provision of quality health care services for the people of North Dakota.

Promoting A Healthier Tomorrow

NORTH DAKOTA OCCURRENCE INDUCED TERMINATION OF PREGNANCY DATA

It should be understood that all data, concerning induced termination of pregnancy reported by the North Dakota Department of Health, Division of Vital Records, is based on events that occur within North Dakota only. North Dakota participates in a Vital Events Exchange Agreement with the rest of the United States and Canada to exchange information on vital events. North Dakota birth and death events occurring out of state are reported back to the Division of Vital Records on a regular basis. Induced termination of pregnancy is not included in this agreement.

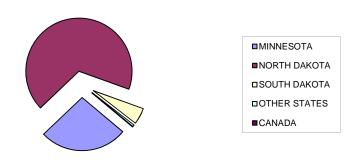
Because no complete number of resident events is available, no rates are calculated. If the reader is interested in ratios, based on the number of live births or pregnancies, he should contact the Division of Vital Records at the contact information listed on the cover of this report.

To insure confidentiality of the individual, cross tabulation of this sensitive data set is limited. If requesting further data, no values that occur less than five times are reported.

INDUCED TERMINATION OF PREGNANCY BY STATE OF RESIDENCE

STATE OF RESIDENCE	NUMBER OF EVENTS
MINNESOTA	334
NORTH DAKOTA	843
SOUTH DAKOTA	62
OTHER STATES	7
CANADA	1
OCCURRENCE TOTAL	1247

NORTH DAKOTA OCCURRENCE INDUCED TERMINATION OF PREGNANCY BY STATE OF RESIDENCE, 2011



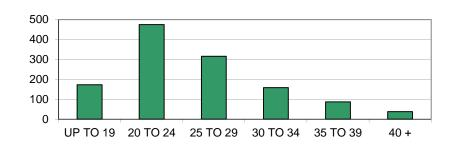
INDUCED TERMINATION OF PREGNANCY BY GOVERNOR'S PLANNING REGION OF RESIDENCE

REGION	NUMBER OF EVENTS
OUT OF STATE	405
1	34
II	120
III	51
IV	111
V	298
VI	40
VII	157
VIII	31
OCCURRENCE TOTAL	1247

INDUCED TERMINATION OF PREGNANCY BY AGE OF WOMAN

AGE GROUP	NUMBER OF EVENTS
UP TO 19	173
20 TO 24	475
25 TO 29	316
30 TO 34	158
35 TO 39	87
40 +	38
OCCURRENCE TOTAL	1247

NORTH DAKOTA OCCURRENCE INDUCED TERMINATION OF PREGNANCY BY AGE GROUP, 2011



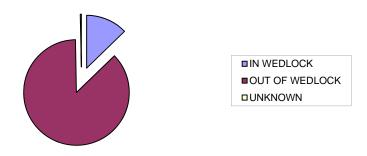
INDUCED TERMINATION OF PREGNANCY BY LEVEL OF EDUCATION

LEVEL OF EDUCATION	NUMBER OF EVENTS
LESS THAN HIGH SCHOOL DIPLOMA	166
HIGH SCHOOL DIPLOMA	350
SOME COLLEGE	505
FOUR YEAR COLLEGE DEGREE	173
GRADUATE LEVEL COLLEGE	42
NOT STATED	11
OCCURRENCE TOTAL	1247

INDUCED TERMINATION OF PREGNANCY BY WEDLOCK STATUS

WEDLOCK STATUS	NUMBER OF EVENTS
IN WEDLOCK OUT OF WEDLOCK UNKNOWN	159 1084 4
OCCURRENCE TOTAL	1247

NORTH DAKOTA OCCURRENCE INDUCED TERMINATION OF PREGNANCY BY WEDLOCK STATUS, 2011



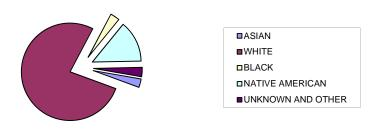
INDUCED TERMINATION OF PREGNANCY BY NUMBER OF LIVING CHILDREN

NUMBER OF LIVING CHILDREN	NUMBER OF EVENTS
NONE	533
ONE	315
TWO	227
THREE	101
FOUR	45
FIVE OR MORE	26
OCCURRENCE TOTAL	1247

INDUCED TERMINATION OF PREGNANCY BY RACE

RACE	NUMBER OF EVENTS
ASIAN	35
WHITE	962
BLACK	39
NATIVE AMERICAN	172
UNKNOWN AND OTHER	39
OCCURRENCE TOTAL	1247

NORTH DAKOTA OCCURRENCE INDUCED TERMINATION OF PREGNANCY BY RACE OF WOMAN, 2011



INDUCED TERMINATION OF PREGNANCY BY NUMBER OF PREVIOUS INDUCED TERMINATIONS

NUMBER OF PREVIOUS INDUCED TERMINATIONS	NUMBER OF EVENTS
NONE ONE	825 260
TWO THREE	103 37
FOUR OR MORE	22
OCCURRENCE TOTAL	1247

INDUCED TERMINATION OF PREGNANCY BY WEEKS GESTATION

WEEKS GESTATION	NUMBER OF EVENTS
UNKNOWN	4
FIVE OR LESS	109
SIX	266
SEVEN	262
EIGHT	163
NINE	114
TEN	89
ELEVEN	94
TWELVE	44
THIRTEEN	57
FOURTEEN	23
FIFTEEN	18
SIXTEEN OR MORE	4
OCCURRENCE TOTAL	1247

INDUCED TERMINATION OF PREGNANCY BY MONTH OF TERMINATION

MONTH OF TERMINATION	NUMBER OF EVENTS
JANUARY	104
FEBRUARY	124
MARCH	99
APRIL	111
MAY	83
JUNE	132
JULY	100
AUGUST	104
SEPTEMBER	100
OCTOBER	88
NOVEMBER	110
DECEMBER	92
OCCURRENCE TOTAL	1247

NORTH DAKOTA OCCURRENCE INDUCED TERMINATION OF PREGNANCY BY MONTH OF OCCURRENCE, 2011

