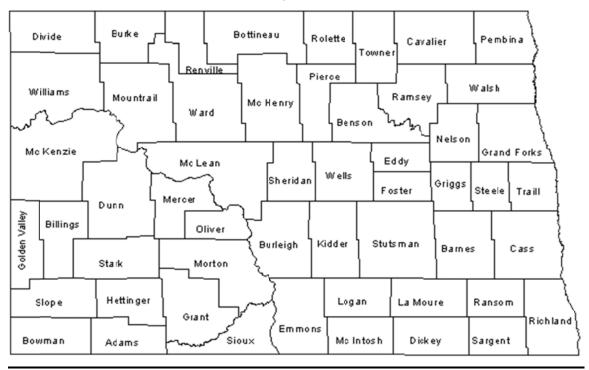
NORTH DAKOTA OCCURRENCE INDUCED TERMINATION OF PREGNANCY DATA 2012





Division of Vital Records

Direct Comments or Questions to: Carmell Barth (701) 328-2303 vitalrec@state.nd.us

MISSION STATEMENT NORTH DAKOTA STATE DEPARTMENT OF HEALTH

We, as public employees, are dedicated to the goal of assuring that North Dakota is a healthy place to live and to the belief that each person should have an equal opportunity to enjoy good health. To accomplish this mission, we are committed to the promotion of healthy lifestyles, protection and enhancement of the environment, and provision of quality health care services for the people of North Dakota.

Promoting A Healthier Tomorrow

NORTH DAKOTA OCCURRENCE INDUCED TERMINATION OF PREGNANCY DATA

It should be understood that all data, concerning induced termination of pregnancy reported by the North Dakota Department of Health, Division of Vital Records, is based on events that occur within North Dakota only. North Dakota participates in a Vital Events Exchange Agreement with the rest of the United States and Canada to exchange information on vital events. North Dakota birth and death events occurring out of state are reported back to the Division of Vital Records on a regular basis. Induced termination of pregnancy is not included in this agreement.

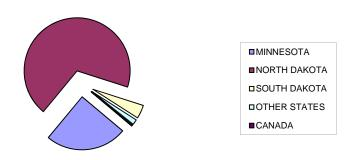
Because no complete number of resident events is available, no rates are calculated. If the reader is interested in ratios, based on the number of live births or pregnancies, he should contact the Division of Vital Records at the contact information listed on the cover of this report.

To insure confidentiality of the individual, cross tabulation of this sensitive data set is limited. If requesting further data, no values that occur less than five times are reported.

INDUCED TERMINATION OF PREGNANCY BY STATE OF RESIDENCE

STATE OF RESIDENCE	NUMBER OF EVENTS
MINNESOTA	331
NORTH DAKOTA	917
SOUTH DAKOTA	55
OTHER STATES	21
CANADA	6
OCCURRENCE TOTAL	1330

NORTH DAKOTA OCCURRENCE INDUCED TERMINATION OF PREGNANCY BY STATE OF RESIDENCE, 2012



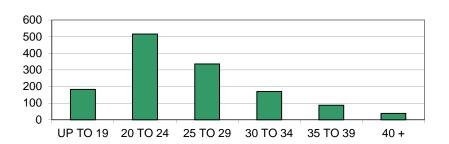
INDUCED TERMINATION OF PREGNANCY BY GOVERNOR'S PLANNING REGION OF RESIDENCE

REGION	NUMBER OF EVENTS
OUT OF STATE I II III IV V VI VII VIII	412 44 167 36 125 320 19 165 42
OCCURRENCE TOTAL	1330

INDUCED TERMINATION OF PREGNANCY BY AGE OF WOMAN

AGE GROUP	NUMBER OF EVENTS
UP TO 19	183
20 TO 24	516
25 TO 29	336
30 TO 34	170
35 TO 39	87
40 +	38
OCCURRENCE TOTAL	1330

NORTH DAKOTA OCCURRENCE INDUCED TERMINATION OF PREGNANCY BY AGE GROUP, 2012



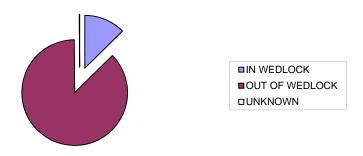
INDUCED TERMINATION OF PREGNANCY BY LEVEL OF EDUCATION

LEVEL OF EDUCATION	NUMBER OF EVENTS
LESS THAN HIGH SCHOOL DIPLOMA	186
HIGH SCHOOL DIPLOMA	392
SOME COLLEGE	521
FOUR YEAR COLLEGE DEGREE	166
GRADUATE LEVEL COLLEGE	54
NOT STATED	11
OCCURRENCE TOTAL	1330

INDUCED TERMINATION OF PREGNANCY BY WEDLOCK STATUS

WEDLOCK STATUS	NUMBER OF EVENTS
IN WEDLOCK OUT OF WEDLOCK UNKNOWN	168 1160 2
OCCURRENCE TOTAL	1330

NORTH DAKOTA OCCURRENCE INDUCED TERMINATION OF PREGNANCY BY WEDLOCK STATUS, 2012



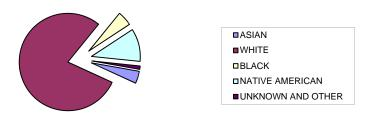
INDUCED TERMINATION OF PREGNANCY BY NUMBER OF LIVING CHILDREN

NUMBER OF LIVING CHILDREN	NUMBER OF EVENTS
NONE	579
ONE	346
TWO	248
THREE	91
FOUR	42
FIVE OR MORE	24
OCCURRENCE TOTAL	1330

INDUCED TERMINATION OF PREGNANCY BY RACE

RACE	NUMBER OF EVENTS
ASIAN	54
WHITE	1051
BLACK	65
NATIVE AMERICAN	145
UNKNOWN AND OTHER	15
OCCURRENCE TOTAL	1330

NORTH DAKOTA OCCURRENCE INDUCED TERMINATION OF PREGNANCY BY RACE OF WOMAN, 2012



INDUCED TERMINATION OF PREGNANCY BY NUMBER OF PREVIOUS INDUCED TERMINATIONS

NUMBER OF PREVIOUS INDUCED TERMINATIONS	NUMBER OF EVENTS
NONE	897
ONE TWO	278 96
THREE FOUR OR MORE	30 29
TOOK OK MOKE	23
OCCURRENCE TOTAL	1330

INDUCED TERMINATION OF PREGNANCY BY WEEKS GESTATION

WEEKS GESTATION	NUMBER OF EVENTS
UNKNOWN	1
FIVE OR LESS	106
SIX	274
SEVEN	293
EIGHT	176
NINE	164
TEN	79
ELEVEN	108
TWELVE	37
THIRTEEN	50
FOURTEEN	22
FIFTEEN	16
SIXTEEN OR MORE	4
OCCURRENCE TOTAL	1330

INDUCED TERMINATION OF PREGNANCY BY MONTH OF TERMINATION

MONTH OF TERMINATION	NUMBER OF EVENTS
JANUARY	104
FEBRUARY	109
MARCH	119
APRIL	103
MAY	136
JUNE	116
JULY	89
AUGUST	138
SEPTEMBER	88
OCTOBER	117
NOVEMBER	120
DECEMBER	91
OCCURRENCE TOTAL	1330

NORTH DAKOTA OCCURRENCE INDUCED TERMINATION OF PREGNANCY BY MONTH OF OCCURRENCE, 2012

