

Health and Well-Being in North Dakota, 2022 A Social Determinants of Health Perspective

A study conducted by the Center for Social Research at NDSU on behalf of the BCBSND Caring Foundation

Social Determinants of Health



Health starts where we....

Live Learn Work Play

...long before illness

Social Determinants of Health Copyright-free Healthy People 2030 الم

Social Determinants of Health



Repeated studies have found that the conditions in which we live and work have an enormous impact on our health, long before we see a doctor. By thinking about health as something beyond what we get at the doctor's office, but instead as something that starts in our families, in our schools and workplaces, in our playgrounds and parks, in the air we breathe, and the water we drink...

the **more opportunities** present to improve it.

Social Determinants of Health Copyright-free

Healthy People 2030

DEMOGRAPHIC Characteristics

Total Population, 2020	Median Age, 2020	Population by Race, 2020	% Change, 2010 to 2020
779,094	35.3	White 82% Black 3%	White 7% Black 237%
people • An increase of 16% from 2010 (or 106,503	 years Down from 37.0 in 2010 Only state to 	American Indian5% Asian 2% Other 4% Hispanic Origin4%	American Indian6% Asian
people)	become younger since 2010	 White population down from 89% in 2010 	Hispanic Origin148%

ECONOMIC STABILITY

Poverty, 2020	Child Poverty, 2020	Poverty by Race & Ethnicity, 2020	Near Poverty, 2020
11%	11%	White 8%	15%
77,491 people	19,459 children 0-17	Black 27%	107,564 people
 A slight decrease from 12% in 2010; statistically, no real change 	Living with: Married parents 4% Single parent 29%	American Indian 31% Asian 22% Hispanic 19%	 With incomes from 100% to 199% of poverty

EDUCATION

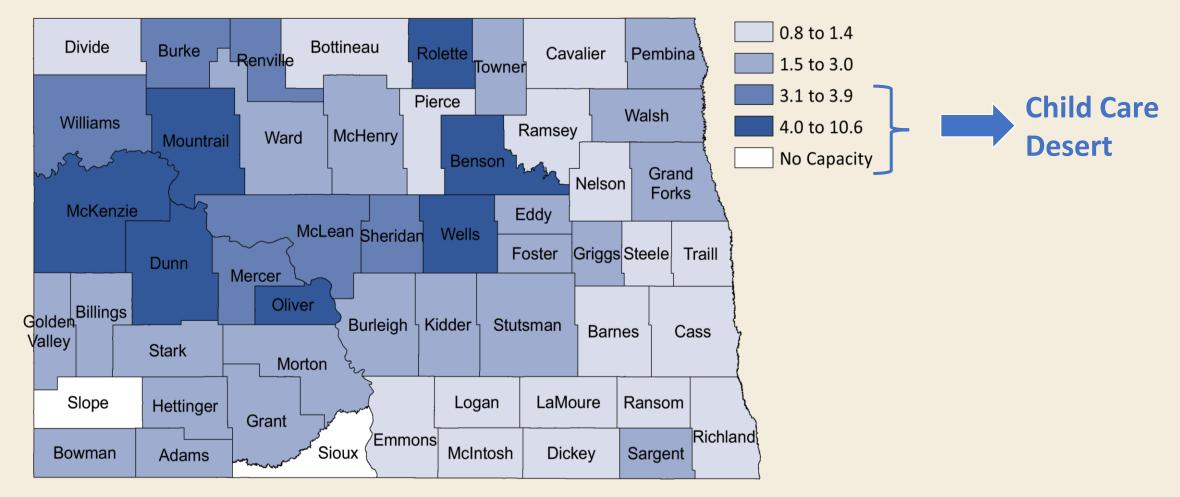
Child care is a key support for North Dakota's workforce.



54% of those working in North Dakota are parents.

46% of those parents have young children.

Number of Children Ages 0 to 5 for Every One Licensed Child Care Slot in North Dakota by County, 2020



Children: U.S. Census Bureau, 2016-2020 American Community Survey 5-Year Estimates Licensed Child Care Slots: Child Care Aware of North Dakota

EDUCATION

Ages 3 & 4 in Early Education, 2020

31%

U.S. average is 47%

 Lowest percentage among states 3rd Grade Reading Achievement, 2021

62%

NOT meeting standards

Achieving standards: Meeting 28% Exceeding 10% Graduating High School On Time, '21

87%

6,825 graduates

 A decrease from 89% in 2019/20

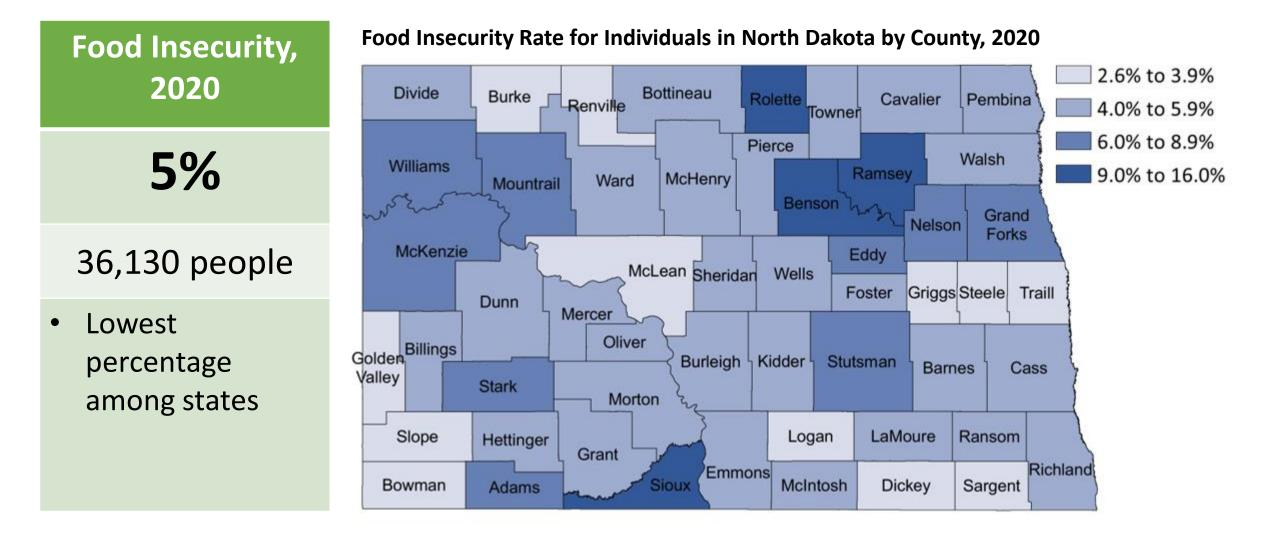
SOCIAL & COMMUNITY CONTEXT

Adults 65+ Living Alone, 2020	Adult Volunteers, 2019	Youth/Young Adults in Work Force, 2020	Adverse Childhood Experiences, 2019/20
31%	35%	65%	19%
36,419 people 65+	192,616 people 16+	65,979 people 16-24	32,095 children 0-17
 Largest percentage among states 	 A decrease from 40% in 2017 	 Largest percentage among states 	 Have experienced 2 or more adverse experiences

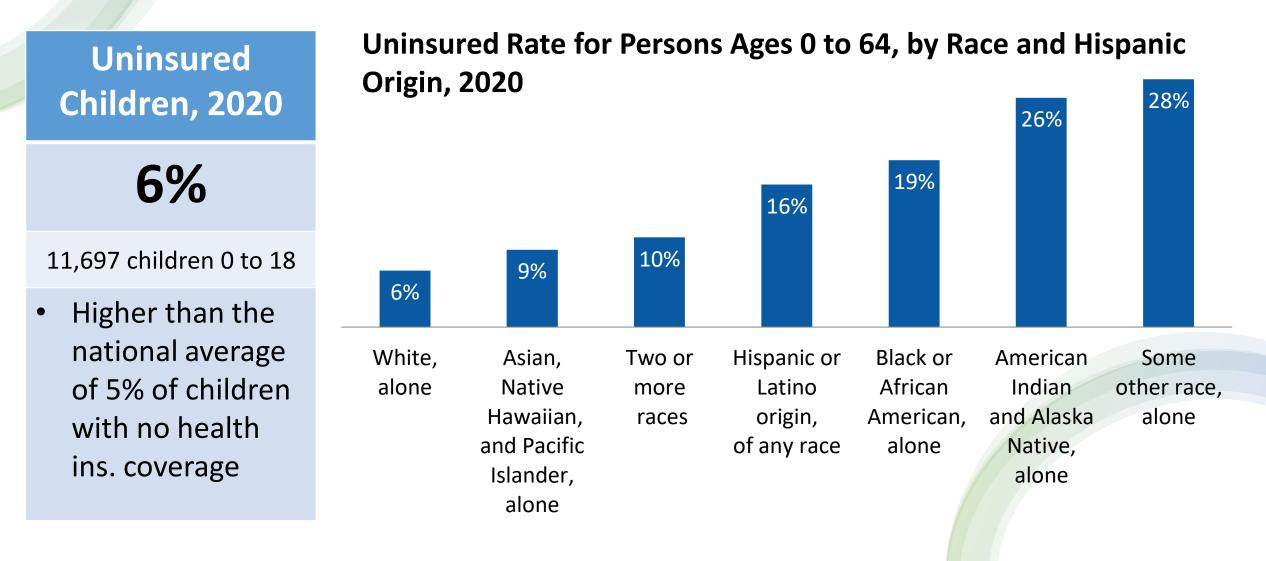
NEIGHBORHOOD & BUILT ENVIRONMENT

Monthly Housing Costs, 2020	Household Cost Burden, 2020	Household Cost Burden, 2020	Broadband Subscription, 2020
Homeowner \$1,457 Renter \$828	23%	White 21%	83%
Change in Housing Costs, 2010 to 2020	70,445 households	Black 38% American	Of households have broadband subscription
Costs rose faster than inflation since 2010	 2nd lowest rate among states, behind WV 	Indian 25% Asian 36%	 Lower than national average
Inflation 19% Homeowner costs 27% Gross rent 49%	• Burden: 30% or more of income to housing	Hispanic 43%	of 85%

NEIGHBORHOOD & BUILT ENVIRONMENT



ACCESS TO HEALTH CARE



ACCESS TO HEALTH CARE Health Care Professional Shortage Areas (HPSAs)

Primary Health Care, 2022 281,849 people live in a **Primary Care Health Professional** Shortage Area, which is **36%** of the state's population

Dental Health Care, 2022

211,631

people live in a Dental Care Health Professional Shortage Area, which is **27%** of

the state's population

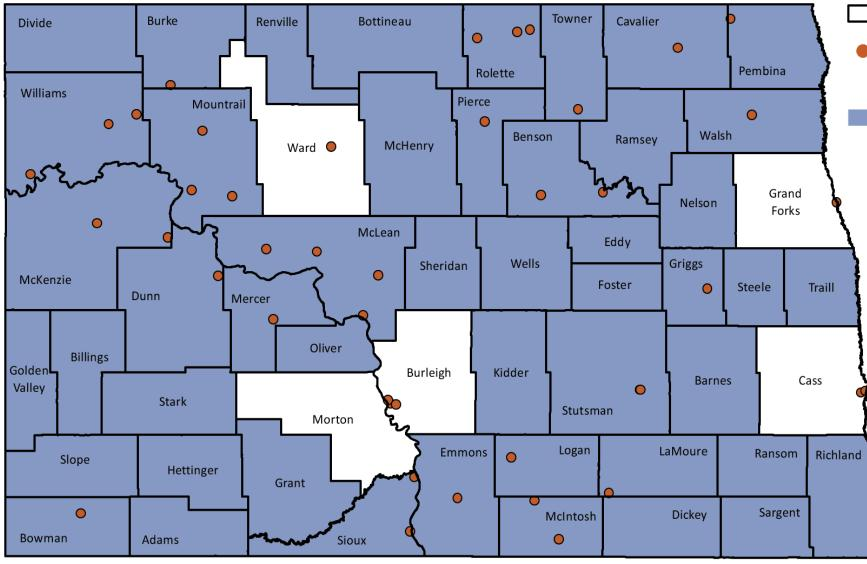
Mental Health Care, 2022

355,835

people live in a Mental Health Care Health Professional Shortage Area, which is **46%** of

the state's population

Mental Health Professional Shortage Areas

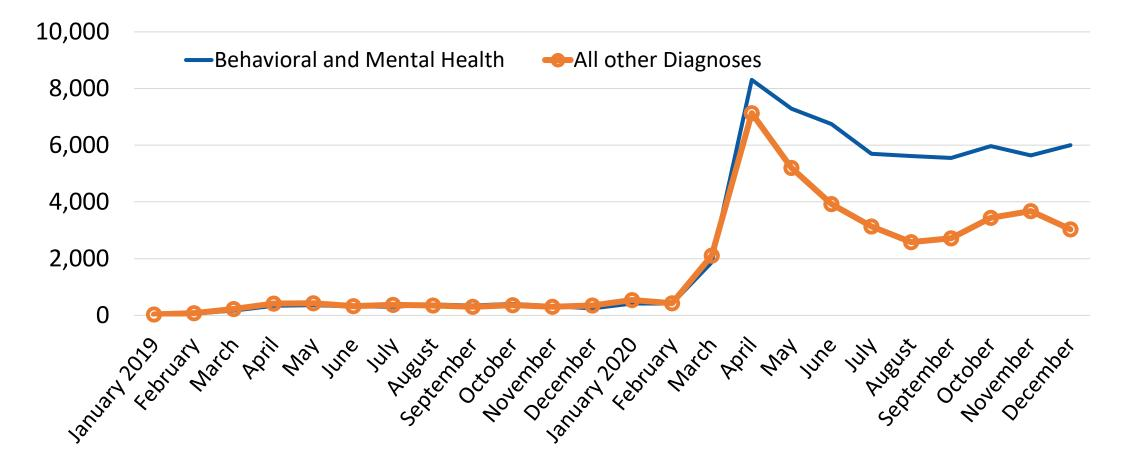


County boundary

- Facility designated as a Mental Health HPSA
- Geographic Area designated as a Mental Health HPSA

HRSA Data Warehouse - As of August 2022

Telehealth Claims by Clinical Classification of Primary Diagnosis in North Dakota, January 2019 to December 2020



Source: The COVID-19 Healthcare Coalition Work Group (2021)

HEALTH BEHAVIORS

Physically INactive	Adult Smokers,	High School	Adult Alcohol
Adults, 2021	2021	Tobacco Use, 2021	Consumption, 2021
25%	15%	6%	Binge Drink 21% Traffic fatalities due
Of adults	Of adults	Smoke cigarettes	to alcohol 35%
 Did not	 Have smoked at	High School	 2nd highest binge
participate in any	least 100	students who:	drinking rate in the
physical activity	cigarettes, and	Vape 21%	nation Only 8 other states
or exercise in past	smoke every day	Use any form of	had higher fatality
month	or some days	tobacco 23%	rate

HEALTH OUTCOMES

Adult Obesity, 2021	Life Expectancy, 2020	Suicide Deaths, 2020	Drug Overdose Deaths, 2020
35%	77.0	135 deaths	114 deaths
U.S. average is 34%	years	18.2 deaths per 100k	14.9 deaths per 100k
 ND average is up from 28% in 2011 	 A decrease from 79 years in 2018 	 2nd leading cause of death for people ages 15 to 44 	 A 396% increase from 23 deaths in 2010

CONCLUSIONS

Strengths


- Population is growing and becoming more diverse
- Economy, overall, is strong; Housing costs are low relative to rest of nation; Most have enough to eat
- Many people are engaged in their communities and have access to Internet, exercise opportunities, and health care


Opportunities to Improve Health and Well-Being – to list just a few...

- Some populations experience far greater disparities in health than others
- 26% of people in ND live in or near poverty (185,055 people)
- Quality early education is foundational, yet ND ranks last in enrollment
- When compared to national averages, ND children are more likely to live with someone experiencing mental illness, live with someone abusing substances, have a family member in jail or prison, and be a witness to domestic violence
- Life expectancy is down and mental health concerns continue to rise; alcohol, drug overdose, and suicide are leading factors in premature death

Resources

https://bit.ly/3nMr9v2







Downloads

Available below are PDFs of the full report, the executive summary, a helpful North Dakota demograhic snapshot and a roundtable recap:

Download Full Report 🗜

Download Executive Summary 🚽

Download Two-Page Snapshot 🚦

Roundtable Recap 🚦

NDSU CENTER FOR SOCIAL RESEARCH

Karen Olson Research Specialist 701.231.1060 k.olson@ndsu.edu

Nancy M. Hodur, PhD Director 701.231.8621 nancy.hodur@ndsu.edu

ACKNOWLEDGEMENTS



CENTER FOR SOCIAL RESEARCH

The Health and Well-Being of North Dakotans, 2022 – A Social Determinants of Health Perspective was made possible by the Blue Cross Blue Shield of North Dakota Caring Foundation. With this study, the Caring Foundation sought to better understand the state of the social determinants of health – the conditions in which people are born, grow, live, work, and age – in North Dakota and how they shape the health of North Dakotans and the communities where they live.

Gaining insight into these data can serve to identify disparities and barriers that impact people's health. It is the study sponsor's hope that this effort leads to greater collaboration and alignment among key stakeholders as they work to develop community-driven solutions and identify resources, both financial and non-financial, to address and improve health and well-being of North Dakotans.

The Center for Social Research, an applied social science research unit at North Dakota State University, was engaged to conduct this study to better understand how economic stability, education, the social and community context, the neighborhood and built environment, and access to health care are impacting the ability of North Dakotans to thrive.